# *Restylane-L<sup>®</sup>* Injectable Gel with 0.3% Lidocaine

**Caution:** Federal Law restricts this device to sale by or on the order of a physician or licensed practitioner.

## Description

*Restylane-L* is a gel of hyaluronic acid generated by *Streptococcus* species of bacteria, chemically crosslinked with BDDE, stabilized and suspended in phosphate buffered saline at pH=7 and concentration of 20 mg/mL with 0.3% lidocaine.

### Indication

*Restylane-L* is indicated for mid-to-deep dermal implantation for the correction of moderate to severe facial wrinkles and folds, such as nasolabial folds. *Restylane-L* is indicated for submucosal implantation for lip augmentation in patients over the age of 21.

## Contraindications

- *Restylane-L* is contraindicated for patients with severe allergies manifested by a history of anaphylaxis or history or presence of multiple severe allergies.
- *Restylane-L* contains trace amounts of gram positive bacterial proteins, and is contraindicated for patients with a history of allergies to such material.
- *Restylane-L* is contraindicated for patients with bleeding disorders.
- *Restylane-L* is contraindicated for implantation in anatomical spaces other than the dermis or submucosal implantation for lip augmentation.
- *Restylane-L* should not be used in patients with previous hypersensitivity to local anesthetics of the amide type, such as lidocaine.

### Warnings

- Defer use of *Restylane-L* at specific sites in which an active inflammatory process (skin eruptions such as cysts, pimples, rashes, or hives) or infection is present until the process has been controlled.
- Injection site reactions (such as swelling, redness, tenderness, pain, bruising or itching) to *Restylane*® have been observed as consisting mainly of short-term minor or moderate inflammatory symptoms starting early after treatment and with less than 7 days duration in the nasolabial folds and less than 14 days duration in the lips. Rare post-market reports of immediate post-injection reactions included extreme swelling of lips, the whole face and symptoms of hypersensitivity such as anaphylactic shock.
- Introduction of product into the vasculature may lead to embolization, occlusion of the vessels, ischemia, or infarction. Take extra care when injecting soft tissue fillers, for example inject the product slowly and apply the least amount of pressure necessary. Rare but serious adverse events associated with the intravascular injection of soft tissue fillers in the face have been reported and include temporary or permanent vision impairment, blindness, cerebral ischemia or cerebral hemorrhage, leading to stroke, skin necrosis, and damage to underlying facial structures. Immediately stop the injection if a patient exhibits any of the following symptoms, including changes in vision, signs of a stroke, blanching of the skin, or unusual pain during or shortly after the procedure. Patients should receive prompt medical attention and possibly evaluation by an appropriate health care practitioner specialist should an intravascular injection occur.

- *Restylane-L* must not be implanted into blood vessels. Localized superficial necrosis and scarring may occur after injection in or near dermal vessels, such as in the lips, nose, or glabellar area. It is thought to result from the injury, obstruction, or compromise of blood vessels.
- Delayed onset inflammatory papules have been reported following the use of dermal fillers. Inflammatory papules that may occur rarely should be considered and treated as a soft tissue infection.
- Injections of greater than 1.5 mL per lip (upper or lower) per treatment session significantly increases the occurrence of the total of moderate and severe injection site reactions. If a volume of more than 3 mL is needed to achieve optimal correction, a follow-up treatment session is recommended.
- As with all dermal filler procedures, Restylane-L should not be used in vascular rich areas. Use of similar products in these areas, such as glabella and nose, has been complicated by unintentional intravascular injection resulting in embolization and symptoms consistent with ocular vessel occlusion, such as blindness. For additional information please see the Post-Marketing Surveillance in Adverse Events.
- In a meta-analysis of all *Restylane* Pre-market Approval Studies (that included 42 patients under the age of 36 and 820 over the age of 35), the incidence of swelling was higher in younger patients (28%) compared to older patients (18%) and incidence of contusion was higher in older patients (28%) compared to younger patients (14%). The majority of these events were mild in severity.

# Precautions

- *Restylane-L* is packaged for single patient use. Do not resterilize. Do not use if package is opened or damaged.
- Health care practitioners are encouraged to discuss all potential risks of soft tissue injection with their patients prior to treatment and ensure that patients are aware of signs and symptoms of potential complications.
- In order to minimize the risks of potential complications, this product should only be used by health care practitioners who have appropriate training, experience, and who are knowledgeable about the anatomy at and around the site of injection.
- Based on U.S. clinical studies, patients should be limited to 6.0 mL per patient per treatment in wrinkles and folds such as nasolabial folds and to 1.5 mL per lip per treatment. The safety of injecting greater amounts has not been established.
- The safety or effectiveness of *Restylane* and *Restylane-L* for the treatment of anatomic regions other than nasolabial folds or lips has not been established in controlled clinical studies. Refer to the clinical studies section for more information on implantation sites that have been studied.
- The safety and efficacy of *Restylane-L* for lip augmentation has not been established in patients under the age of 22 years.
- As with all transcutaneous procedures, *Restylane-L* implantation carries a risk of infection. Standard precautions associated with injectable materials should be followed.
- The safety of *Restylane-L* for use during pregnancy, in breastfeeding females or in patients under 18 years has not been established.
- Formation of keloids may occur after dermal filler injections including *Restylane*. Keloid formation was not observed in studies involving 430 patients (including 151 African-Americans and 37 other patients of Fitzpatrick Skin Types IV, V and VI). For additional information please refer to Studies MA-1400-02, MA-1400-01, and 31GE0003 in the Clinical Trials Section. In

study MA-1100-001 with *Restylane* and *Restylane-L*, there were 53.3% (32/60) of patients with Fitzpatrick Skin Types IV, V, and VI and no reports of keloid formation.

- *Restylane* injection may cause hyperpigmentation at the injection site. In a clinical study of 150 patients with pigmented skin (of African-American heritage and Fitzpatrick Skin Types IV, V, and VI), the incidence of post-inflammatory hyperpigmentation was 9% (14/150). 50% of these events lasted up to six weeks after initial implantation. In study MA-1100-001 with *Restylane* and *Restylane-L* there were 53.3% (32/60) of patients with Fitzpatrick Skin Types IV, V, and VI and no reports of hyperpigmentation.
- The safety profile for *Restylane* lip augmentation in persons of color is based upon information from 38 and 3 subjects with Fitzpatrick Skin Types IV and V, respectively. Within this population, the incidence of adverse events was similar to the overall study population, with the exception that swelling occurred more frequently in persons of color.
- *Restylane-L* should be used with caution in patients on immunosuppressive therapy.
- Bruising or bleeding may occur at *Restylane-L* injection sites. *Restylane-L* should be used with caution in patients who have undergone therapy with thrombolytics, anticoagulants, or inhibitors of platelet aggregation in the preceding 3 weeks.
- After use, syringes and needles should be handled as potential biohazards. Disposal should be in accordance with accepted medical practice and applicable local, state and federal requirements.
- The safety of *Restylane-L* with concomitant dermal therapies such as epilation, UV irradiation, or laser, mechanical or chemical peeling procedures has not been evaluated in controlled clinical trials.
- Patients should minimize exposure of the treated area to excessive sun, UV lamp exposure and extreme cold weather at least until any initial swelling and redness has resolved.
- If laser treatment, chemical peeling or any other procedure based on active dermal response is considered after treatment with *Restylane-L*, there is a possible risk of eliciting an inflammatory reaction at the implant site. This also applies if *Restylane-L* is administered before the skin has healed completely after such a procedure.
- Injection of *Restylane-L* into patients with a history of previous herpetic eruption may be associated with reactivation of the herpes.
- *Restylane-L* is a clear, colorless gel without particulates. In the event that the content of a syringe shows signs of separation and/or appears cloudy, do not use the syringe and notify Galderma Laboratories, L.P. at 1-855-425-8722. Glass is subject to breakage under a variety of unavoidable conditions. Care should be taken with the handling of the glass syringe and with disposing of broken glass to avoid laceration or other injury.
- *Restylane-L* should not be mixed with other products before implantation of the device.

### **Adverse Experiences**

There were seven U.S. studies that reported adverse experiences. Five of the seven studies were conducted in support of the indication of mid-to-deep dermal implantation for the correction of moderate to severe facial wrinkles and folds, such as nasolabial folds, and two of the seven studies were conducted in support of the indication of submucosal implantation for lip augmentation.

### Studies conducted in moderate to severe facial wrinkles and folds, such as nasolabial folds

Three U.S. studies (i.e., Study 31GE0003, MA-1400-01, and Study MA-1400-02) involved 430 patients at 33 centers. In study 31GE0003, 138 patients at 6 centers received *Restylane* injections in 1 side of the face and a bovine collagen dermal filler (Zyplast®) in the other side of the face. In Study MA-1400-01, 150 patients were injected with *Restylane* on one side of the face and *Perlane*® on the other side of the face. In study MA-1400-02, 283 patients were randomized to receive either

*Restylane* or *Perlane* injection on both sides of the face. The adverse outcomes reported in patient diaries during 14 days after treatment in these studies are presented in Tables 1–6. The physician diagnosed adverse events identified in studies MA-1400-01 and MA-1400-02 at 72 hours after injection are presented in Table 7. Table 8 presents all investigator-identified adverse experiences recorded at study visits 2 weeks or more after injection in studies MA-1400-01, MA-1400-02, and 31GE0003.

In the fourth U.S. study (MA-004-03) involving 75 patients at 3 centers, adverse events reported by *Restylane* patients are presented in Table 11. Patients in the study received *Restylane* injections in both nasolabial folds at baseline, a second treatment in one nasolabial fold at 4.5 months and in the contralateral nasolabial fold at 9 months.

In a fifth U.S. study (MA-1100-001) 60 patients at three centers randomly received *Restylane-L* injections on one side of the face and *Restylane* injections on the other side of the face. The adverse events reported in patient diaries during 14 days after treatment are presented in Tables 7 and 8. The physician recorded adverse events identified in study MA-1100-001 at 14 days after injection are presented in Table 12.

Table 9 shows the number of adverse experiences identified by investigators at 72 hours after injection for Studies MA-1400-01 and MA-1400-02. Some patients had multiple adverse experiences or had the same adverse experience at multiple injection sites. No adverse experiences were of severe intensity.

Table 10 presents the number of patients and per patient incidence of all adverse experiences identified by investigators at visits occurring two or more weeks after injection.

In a clinical study (31GE0003) in which safety was followed for 12 months with repeat administration of *Restylane* at six to nine months following the initial correction, the incidence and severity of adverse events were similar in nature and duration to those recorded during the initial treatment sessions.

In all three studies, investigators reported the following local and systemic events that were judged unrelated to treatment and occurred at an overall incidence of less than 2%, i.e., acne; arthralgia; tooth disorders (e.g., pain, infection, abscess, fracture); dermatitis (e.g., rosacea, unspecified, contact, impetigo, herpetic); unrelated injection site reactions (e.g., desquamation, rash, anesthesia); facial palsy with co-administration of botulinum toxin; headache/migraine; nausea (with or without vomiting); syncope; gastroenteritis; upper respiratory or influenza-like illness; bronchitis; sinusitis; pharyngitis; otitis; viral infection; cystitis; diverticulitis; injuries; lacerations; back pain; rheumatoid arthritis; and various medical conditions such as chest pain, depression, pneumonia, renal stones, urinary incontinence, and uterine fibroids.

Table 11 presents the number of patients and per patient incidence and severity of injection site adverse events identified by the investigator. Two subjects had adverse events that were severe, one subject with bilateral facial bruising and one subject with infection at the injection site. These events were considered probably or possibly related and both subjects had their events resolve in approximately 3 weeks.

Table 12 shows the number of adverse events identified by investigators during Day 1 through Day 14 after injection in Study MA-1100-001.

Some patients had multiple adverse events or had the same adverse events at bilateral injection sites. No adverse events were of severe intensity. Patients were queried on adverse events on the day of injection and at the Day 14 visit.

Study MA-1100-001, included 52 subjects who had no prior cosmetic treatment and 8 subjects who had prior dermal filler treatment. There were no statistical differences in the proportion of subjects with adverse events who had prior treatment and those with no prior treatment.

### Studies conducted for submucosal implantation for lip augmentation

In the U.S. pivotal study (MA-1300-15) involving 180 subjects at 12 centers, the adverse outcomes reported in subject diaries are presented in Tables 14 and 15. Physician reported treatment emergent adverse events are presented in Table 16. At baseline, subjects were randomized to receive *Restylane* injections in the lips or no treatment (control group). At 6 months, all subjects were eligible to receive treatment or re-treatment in the lips with *Restylane*.

Of the 180 subjects enrolled in the study, 172 subjects received their first treatment with *Restylane* at either baseline/Day 0 or at 6 months, and 93 subjects received a second treatment at 6 months. There were 8 subjects enrolled in the study that were never treated. The number of events and subjects reporting TEAEs decreased between the first and second treatments. 87% of subjects received a second treatment reported a total of 795 TEAEs while 65% of subjects that received a second treatment reported a total of 267 TEAEs. Furthermore, an overwhelming majority of these TEAEs were mild in intensity (672/795, 85%; and 264/267, 99%; first and second treatment respectively), and were transient in nature, resolving in approximately 15 days or less.

The study results showed injection of greater than 1.5 mL per lip (upper or lower), per treatment session increased the occurrence of the total of moderate and severe injection site reactions. The incidence was 43% (33/76) for subjects receiving more than 3.0 mL of *Restylane* and 21% (20/96) for subjects receiving less than 3.0 mL of *Restylane* in a single treatment session. When optimal correction requires greater than 1.5 mL per upper or lower lip, subsequent treatment using additional product is recommended.

97% of the subjects reported at least one event of swelling, redness, tenderness, or pain in their diaries. These were mainly short-term events, which occurred immediately after treatment and resolved within 14 days. 15% of the subjects reported adverse events (typically swelling and tenderness) that lasted longer than 15 days in their diary. 46% of subjects reported at least one event as "affecting their daily activity" or "disabling."

Additional safety assessments in the study included lip texture, firmness, symmetry, movement, function, sensation, mass formation, and product palpability, which were evaluated as appropriate at the screening visits and at follow-up visits.

The majority of texture and firmness assessments showed mild abnormalities and lasted for less than 4 weeks. Sixteen subjects reported severe asymmetry (difference > 2 mm) post-treatment, which all resolved within 4 weeks. GAIS assessments by these 16 subjects were rated as at least improved during those visits.

Assessments made by the trained health care provider showed 92% of subjects had product palpability at week 8, and 61% at week 24. The majority of palpations were rated as "expected

feel." 3% of the subjects reported "unexpected feel" during the study, all of which were resolved with massaging.

One subject reported one mass formation (mucocele) during the study. The mucocele was drained and resolved by the next visit.

All other lip safety assessments showed no remarkable findings.

In the pilot study MA-1300-13K, 20 subjects were enrolled at 1 center and received *Restylane* for lip augmentation. Subjects were followed up through 24 weeks. Seven adverse events were reported. Two of the seven events, which were mild bruising, were related to injection procedure. The adverse outcomes reported in subject diaries are presented in Table 17.

Table 16 presents commonly reported ( $\geq$  5%) treatment emergent adverse events (TEAEs) by treatment group.

For study MA-1300-13K, seven treatment emergent adverse events were experienced by four subjects. Two of these events, mild bruising, were considered related to treatment.

#### **Post-Marketing Surveillance**

The adverse events received from post-marketing surveillance (voluntary reporting and published literature) for *Restylane* with and without lidocaine in the U.S. and other countries included: swelling and inflammatory reactions - immediate onset and onset up to several weeks after treatment, mass formation including lumps or bumps, induration, lack of effect, erythema, bruising/hematoma, pain or tenderness, papules or nodules, discoloration/ hyperpigmentation, presumptive bacterial infections and abscess formation, inflammation, ischemia and necrosis due to unintentional intravascular injection or embolisation, hypersensitivity, angioedema, injection site reactions including burning sensation, warmth, irritation, exfoliation and dryness, extrusion of device, neurological symptoms including hypoaesthesia, paraesthesia and facial nerve paralysis, pruritus, atrophy/scarring, visual disturbance including transient blurred vision, reduced visual acuity, increased lacrimation, eyelid ptosis, and blindness, symptoms of reactivation of herpes infection, granuloma/foreign body reaction, device dislocation, telangiectasia, rash, blisters/vesicles, acne, fistula and effusion/discharge, dermatitis, urticaria, muscle twitching, dermatophytosis, encapsulation, vasovagal reactions and other dermatological events including dry skin, skin exfoliation, skin wrinkling, alopecia and chapped lips, and non-dermatological events including headache, pyrexia, dizziness, sinusitis, dyspnoea and anxiety.

Serious adverse events have rarely been reported. The most commonly reported serious adverse events for *Restylane* with and without lidocaine include infection/abscess, swelling, ischemia/necrosis, erythema, pain/tenderness, visual disturbance, hypersensitivity/allergic reactions, mass/induration, neurological symptoms including paresthesia and hypoesthesia, scarring, inflammation, bruising and discoloration.

When required, depending on event, treatments may included ice, massage, warm compress, nitroglycerine paste, corticosteroids, antibiotics, antihistamines, NSAIDs, aspiration/drainage or enzymatic degradation (with hyaluronidase) of the product and surgery.

Vascular compromise may occur due to an inadvertent intravascular injection or as a result of vascular compression associated with implantation of any injectable product. This may manifest as blanching, discoloration, necrosis or ulceration at the implant site or in the area supplied by the

blood vessels affected; or rarely as ischemic events in other organs due to embolisation. Isolated rare cases of ischemic events affecting the eye leading to visual loss, and the brain resulting in cerebral infarction, following facial aesthetic treatments have been reported.

Visual disturbances including blindness have been reported following injection of hyaluronic acid fillers into the nose, glabella, periorbital areas, and/or cheek, with a time to onset ranging from immediate to a few days following injection. Reported treatments include anticoagulant, epinephrine, aspirin, hyaluronidase, steroid treatment and hyperbaric oxygen. Outcomes ranged from resolved to ongoing at the time of last contact. Events requiring medical intervention, and events where resolution information is not available were reported. In these cases, the product was injected into the highly vascularized areas of the glabella, nose, and periorbital area, which are outside the device indications for use (See Warnings section).

Adverse reactions should be reported to Galderma Laboratories, L.P. at 1-855-425-8722.

#### **Clinical Trials**

The safety and effectiveness of *Restylane* in the treatment of facial folds and wrinkles (nasolabial folds and oral commissures) were evaluated in three prospective randomized controlled clinical studies involving 430 *Restylane*-treated patients.

*Restylane* was shown to be effective when compared to crosslinked collagen and crosslinked hyaluronic acid dermal fillers with respect to the correction of moderate to severe facial folds and wrinkles, such as nasolabial folds.

The safety and pain reduction effect of *Restylane-L* in the treatment of facial folds and wrinkles (nasolabial folds) was evaluated in a prospective randomized controlled clinical study involving 60 patients. The addition of lidocaine to *Restylane* resulted in a statistically significant reduction in the pain experienced by the patients. The study also showed that the safety profile of *Restylane-L* was consistent with *Restylane*.

|            | Restylane side                             | Zyplast side                               |               | Restyla       | <i>ine</i> side   |                 |               | Zypla:        | st side           |                 |
|------------|--------------------------------------------|--------------------------------------------|---------------|---------------|-------------------|-----------------|---------------|---------------|-------------------|-----------------|
|            | Total patients reporting<br>symptoms n (%) | Total patients reporting<br>symptoms n (%) | None<br>n (%) | Mild<br>n (%) | Moderate<br>n (%) | Severe<br>n (%) | None<br>n (%) | Mild<br>n (%) | Moderate<br>n (%) | Severe<br>n (%) |
| Bruising   | 72 (52.2%)                                 | 67 (48.6%)                                 | 63 (45.6%)    | 32 (23.2%)    | 35 (25.4%)        | 5 (3.6%)        | 68 (49.3%)    | 43 (31.2%)    | 23 (16.7%)        | 1 (0.7%)        |
| Redness    | 117 (84.8%)                                | 117 (84.8%)                                | 17 (12.3%)    | 56 (40.6%)    | 54 (39.1%)        | 7 (5.1%)        | 17 (12.3%)    | 72 (52.2%)    | 37 (26.8%)        | 8 (5.8%)        |
| Swelling   | 120 (87.0%)                                | 102 (73.9%)                                | 14 (10.1%)    | 54 (39.1%)    | 61 (44.2%)        | 5 (3.6%)        | 32 (23.2%)    | 65 (47.1%)    | 35 (25.4%)        | 2 (1.4%)        |
| Pain       | 79 (57.2%)                                 | 58 (42.0%)                                 | 55 (39.9%)    | 40 (29.0%)    | 34 (24.6%)        | 5 (3.6%)        | 76 (55.1%)    | 46 (33.3%)    | 10 (7.2%)         | 2 (1.4%)        |
| Tenderness | 107 (77.5%)                                | 89 (64.5%)                                 | 27 (19.6%)    | 60 (43.5%)    | 43 (31.2%)        | 4 (2.9%)        | 45 (32.6%)    | 70 (50.7%)    | 17 (12.3%)        | 2 (1.4%)        |
| Itching    | 42 (30.4%)                                 | 33 (23.9%)                                 | 91 (65.9%)    | 31 (22.5%)    | 11 (8.0%)         | 0 (0.0%)        | 101 (73.2%)   | 27 (19.6%)    | 6 (4.4%)          | 0 (0.0%)        |
| Other      | 34 (24.6%)                                 | 33 (23.9%)                                 | 93 (67.4%)    | 14 (10.1%)    | 15 (10.9%)        | 5 (3.6%)        | 94 (68.1%)    | 20 (14.5%)    | 10 (7.2%)         | 3 (2.2%)        |

Events are reported as local events; because of the design (split-face) of the study, causality of the systemic adverse events cannot be assigned.

|            | Restylane side                             | Zyplast side                               |            | Restyla      | <i>ine</i> side |             |            | Zypla:       | st side       |             |
|------------|--------------------------------------------|--------------------------------------------|------------|--------------|-----------------|-------------|------------|--------------|---------------|-------------|
|            |                                            |                                            |            | Number       | of days         |             |            | Number       | r of days     |             |
|            | Total patients reporting<br>symptoms n (%) | Total patients reporting<br>symptoms n (%) | 1<br>n (%) | 2—7<br>п (%) | 8–13<br>n (%)   | 14<br>п (%) | 1<br>n (%) | 2–7<br>n (%) | 8–13<br>n (%) | 14<br>n (%) |
| Bruising   | 72 (52.2%)                                 | 67 (48.6%)                                 | 7 (5.1%)   | 56 (40.6%)   | 6 (4.4%)        | 3 (2.2%)    | 7 (5.1%)   | 53 (38.4%)   | 5 (3.6%)      | 2 (1.4%)    |
| Redness    | 117 (84.8%)                                | 117 (84.8%)                                | 19 (13.8%) | 68 (49.3%)   | 18 (13.0%)      | 12 (8.7%)   | 19 (13.8%) | 71 (51.4%)   | 15 (10.9%)    | 12 (8.7%)   |
| Swelling   | 120 (87.0%)                                | 102 (73.9%)                                | 16 (11.6%) | 84 (60.9%)   | 16 (11.6%)      | 4 (2.9%)    | 14 (10.1%) | 70 (50.7%)   | 16 (11.6%)    | 2 (1.4%)    |
| Pain       | 79 (57.2%)                                 | 58 (42.0%)                                 | 29 (21.0%) | 48 (34.8%)   | 2 (1.4%)        | 0 (0.0%)    | 31 (22.5%) | 25 (18.1%)   | 1 (0.7%)      | 1 (0.7%)    |
| Tenderness | 107 (77.5%)                                | 89 (64.5%)                                 | 21 (15.2%) | 78 (56.5%)   | 6 (4.4%)        | 2 (1.4%)    | 27 (19.6%) | 54 (39.1%)   | 6 (4.4%)      | 2 (1.4%)    |
| tching     | 42 (30.4%)                                 | 33 (23.9%)                                 | 11 (8.0%)  | 25 (18.1%)   | 6 (4.4%)        | 0 (0.0%)    | 8 (5.8%)   | 22 (15.9%)   | 3 (2.2%)      | 0 (0.0%)    |
| Other      | 34 (24.6%)                                 | 33 (23.9%)                                 | 7 (5.1%)   | 23 (16.7%)   | 3 (2.2%)        | 1 (0.7%)    | 10 (7.2%)  | 15 (10.9%)   | 6 (4.4%)      | 2 (1.4%)    |

|                    | The second | num Intensity of Symp                      | toms after this | All and the second design of the second |                                         | iai Foiu Indica        | uon Fatient Dia |                        |                                         |                        |
|--------------------|-----------------------------------------------------------------------------------------------------------------------------------------------------------------------------------------------------------------------------------------------------------------------------------------------------------------------------------------------------------------------------------------------------------------------------------------------------------------------------------------------------------------------------------------------------------------------------------------------------------------------------------------------------------------------------------------------------------------------------------------------------------------------------------------------------------------------------------------------------------------------------------------------------------------------------------------------------------------------------------------------------------------------------------------------------------------------------------------------------------------------------------------------------------------------------------------------------------------------------------------------------------------------------------------------------------------------------------------------------------------------------------------------------------------------------------------------------------------------------------------------------------------------------------------------------------------------------------------------------------------------------------------------------------------------------------------------------------------------------------------------------------------------------------------------------------------------------------------------------------------------------------|--------------------------------------------|-----------------|-----------------------------------------|-----------------------------------------|------------------------|-----------------|------------------------|-----------------------------------------|------------------------|
|                    | Restylane                                                                                                                                                                                                                                                                                                                                                                                                                                                                                                                                                                                                                                                                                                                                                                                                                                                                                                                                                                                                                                                                                                                                                                                                                                                                                                                                                                                                                                                                                                                                                                                                                                                                                                                                                                                                                                                                         | Perlane                                    |                 | Restyland                               | e Patients                              |                        |                 | Perlane                | Patients                                |                        |
|                    | Total patients reporting<br>symptoms n (%)                                                                                                                                                                                                                                                                                                                                                                                                                                                                                                                                                                                                                                                                                                                                                                                                                                                                                                                                                                                                                                                                                                                                                                                                                                                                                                                                                                                                                                                                                                                                                                                                                                                                                                                                                                                                                                        | Total patients reporting<br>symptoms n (%) | None            | Tolerable <sup>2</sup>                  | Affected Daily<br>Activity <sup>2</sup> | Disabling <sup>2</sup> | None            | Tolerable <sup>2</sup> | Affected Daily<br>Activity <sup>2</sup> | Disabling <sup>2</sup> |
|                    | Symptoms in (76)                                                                                                                                                                                                                                                                                                                                                                                                                                                                                                                                                                                                                                                                                                                                                                                                                                                                                                                                                                                                                                                                                                                                                                                                                                                                                                                                                                                                                                                                                                                                                                                                                                                                                                                                                                                                                                                                  | Symptoms in (70)                           | n (%)           | n (%)                                   | n (%)                                   | n (%)                  | n (%)           | n (%)                  | n (%)                                   | n (%)                  |
| Bruising           | 111 (78.2%)                                                                                                                                                                                                                                                                                                                                                                                                                                                                                                                                                                                                                                                                                                                                                                                                                                                                                                                                                                                                                                                                                                                                                                                                                                                                                                                                                                                                                                                                                                                                                                                                                                                                                                                                                                                                                                                                       | 122 (86.5%)                                | 28 (20.1%)      | 82 (59%)                                | 28 (20.1%)                              | 1 (0.7%)               | 17 (12.2%)      | 97 (69.8%)             | 24 (17.3%)                              | 1 (0.7%)               |
| Redness            | 114 (80.3%)                                                                                                                                                                                                                                                                                                                                                                                                                                                                                                                                                                                                                                                                                                                                                                                                                                                                                                                                                                                                                                                                                                                                                                                                                                                                                                                                                                                                                                                                                                                                                                                                                                                                                                                                                                                                                                                                       | 118 (83.7%)                                | 25 (18%)        | 96 (69.1%)                              | 17 (12.2%)                              | 1 (0.7%)               | 21 (15.1%)      | 105 (75.5%)            | 12 (8.6%)                               | 1 (0.7%)               |
| Swelling           | 127 (89.4%)                                                                                                                                                                                                                                                                                                                                                                                                                                                                                                                                                                                                                                                                                                                                                                                                                                                                                                                                                                                                                                                                                                                                                                                                                                                                                                                                                                                                                                                                                                                                                                                                                                                                                                                                                                                                                                                                       | 128 (90.8%)                                | 12 (8.6%)       | 102 (73.4%)                             | 23 (16.5%)                              | 2 (1.4%)               | 11 (7.9%)       | 107 (77%)              | 19 (13.7%)                              | 2 (1.4%)               |
| Pain               | 108 (76.1%)                                                                                                                                                                                                                                                                                                                                                                                                                                                                                                                                                                                                                                                                                                                                                                                                                                                                                                                                                                                                                                                                                                                                                                                                                                                                                                                                                                                                                                                                                                                                                                                                                                                                                                                                                                                                                                                                       | 114 (80.9%)                                | 31 (22.3%)      | 93 (66.9%)                              | 14 (10.1%)                              | 1 (0.7%)               | 25 (18%)        | 96 (69.1%)             | 18 (12.9%)                              | 0 (0%)                 |
| Fenderness         | 123 (86.6%)                                                                                                                                                                                                                                                                                                                                                                                                                                                                                                                                                                                                                                                                                                                                                                                                                                                                                                                                                                                                                                                                                                                                                                                                                                                                                                                                                                                                                                                                                                                                                                                                                                                                                                                                                                                                                                                                       | 130 (92.2%)                                | 16 (11.5%)      | 109 (78.4%)                             | 12 (8.6%)                               | 2 (1.4%)               | 9 (6.5%)        | 112 (80.6%)            | 18 (12.9%)                              | 0 (0%)                 |
| Itching            | 67 (47.2%)                                                                                                                                                                                                                                                                                                                                                                                                                                                                                                                                                                                                                                                                                                                                                                                                                                                                                                                                                                                                                                                                                                                                                                                                                                                                                                                                                                                                                                                                                                                                                                                                                                                                                                                                                                                                                                                                        | 45 (31.9%)                                 | 72 (51.8%)      | 66 (47.5%)                              | 1 (0.7%)                                | 0 (0%)                 | 94 (67.6%)      | 40 (28.8%)             | 3 (2.2%)                                | 2 (1.4%)               |
| Other <sup>a</sup> | 3 (2.1%)                                                                                                                                                                                                                                                                                                                                                                                                                                                                                                                                                                                                                                                                                                                                                                                                                                                                                                                                                                                                                                                                                                                                                                                                                                                                                                                                                                                                                                                                                                                                                                                                                                                                                                                                                                                                                                                                          | 1 (0.7%)                                   | NA              | NA                                      | NA                                      | NA                     | NA              | NA                     | NA                                      | NA                     |

A second se

|                    | Restylane                                  | Perlane                                    |            | Restyland    | e Patients    |             |            | Perlane      | Patients             |             |
|--------------------|--------------------------------------------|--------------------------------------------|------------|--------------|---------------|-------------|------------|--------------|----------------------|-------------|
|                    | Tatal astinuts canadian                    | Total antionte constitue                   |            | Number       | of days?      | 2           |            | Number       | of days <sup>2</sup> |             |
|                    | Total patients reporting<br>symptoms n (%) | Total patients reporting<br>symptoms n (%) | 1<br>n (%) | 2–7<br>n (%) | 8–13<br>n (%) | 14<br>n (%) | 1<br>n (%) | 2–7<br>n (%) | 8–13<br>n (%)        | 14<br>n (%) |
| Bruising           | 111 (78.2%)                                | 122 (86.5%)                                | 9 (8.1%)   | 69 (62.2%)   | 30 (27%)      | 3 (2.7%)    | 6 (4.9%)   | 81 (66.4%)   | 28 (23%)             | 7 (5.7%)    |
| Redness            | 114 (80.3%)                                | 118 (83.7%)                                | 31 (27.2%) | 71 (62.3%)   | 9 (7.9%)      | 3 (2.6%)    | 19 (16.1%) | 87 (73.7%)   | 8 (6.8%)             | 4 (3.4%)    |
| Swelling           | 127 (89.4%)                                | 128 (90.8%)                                | 12 (9.4%)  | 93 (73.2%)   | 19 (15.0%)    | 3 (2.4%)    | 6 (4.7%)   | 100 (78.1%)  | 17 (13.3%)           | 5 (3.9%)    |
| Pain               | 108 (76.1%)                                | 114 (80.9%)                                | 37 (34.3%) | 69 (63.9%)   | 2 (1.9%)      | 0 (0%)      | 46 (40.4%) | 66 (57.9%)   | 2 (1.8%)             | 0 (0%)      |
| Tenderness         | 123 (86.6%)                                | 130 (92.2%)                                | 21 (17.1%) | 92 (74.8%)   | 9 (7.3%)      | 1 (0.8%)    | 24 (18.5%) | 89 (68.5%)   | 16 (12.3%)           | 1 (0.8%)    |
| tching             | 67 (47.2%)                                 | 45 (31.9%)                                 | 22 (32.8%) | 38 (56.7%)   | 6 (9.0%)      | 1 (1.5%)    | 19 (42.2%) | 23 (51.1%)   | 3 (6.7%)             | 0 (0%)      |
| Other <sup>3</sup> | 3 (2.1%)                                   | 1 (0.7%)                                   | 3 (100%)   | 0 (0%)       | 0 (0%)        | 0 (0%)      | 1 (100%)   | 0 (0%)       | 0 (0%)               | 0 (0%)      |

<sup>1</sup> Missing values are not reported.
 <sup>2</sup> Data are cumulated from up to four injection sites per patient with earliest and latest time point for any reaction provided.
 <sup>3</sup> Two patients reported pimples (one *Perlanel* one *Restylane*); one *Restylane* patient reported a sore throat; one *Restylane* patient reported a runny nose; degree of disability was not reported for any of the four events.

|                    | Restylane                | Periane                  |            | Restylan               | e Patients                              |                        |            | Perlane                | Patients                                |                        |
|--------------------|--------------------------|--------------------------|------------|------------------------|-----------------------------------------|------------------------|------------|------------------------|-----------------------------------------|------------------------|
|                    | Total patients reporting | Total patients reporting | None       | Tolerable <sup>3</sup> | Affected Daily<br>Activity <sup>3</sup> | Disabling <sup>3</sup> | None       | Tolerable <sup>3</sup> | Affected Daily<br>Activity <sup>3</sup> | Disabling <sup>3</sup> |
|                    | symptoms n (%)           | symptoms n (%)           | n (%)      | n (%)                  | n (%)                                   | n (%)                  | n (%)      | n (%)                  | n (%)                                   | n (%)                  |
| Bruising           | 70 (46.7%)               | 74 (49.3%)               | 79 (53%)   | 66 (44.3%)             | 4 (2.7%)                                | 0 (0%)                 | 75 (50.3%) | 67 (45%)               | 7 (4.7%)                                | 0 (0%)                 |
| Redness            | 87 (58%)                 | 92 (61.3%)               | 62 (41.6%) | 81 (54.4%)             | 6 (4%)                                  | 0 (0%)                 | 57 (38.3%) | 85 (57%)               | 7 (4.7%)                                | 0 (0%)                 |
| Swelling           | 125 (83.3%)              | 121 (80.7%)              | 24 (16.1%) | 109 (73.2%)            | 14 (9.4%)                               | 2 (1.3%)               | 28 (18.8%) | 108 (72.5%)            | 11 (7.4%)                               | 2 (1.3%)               |
| Pain               | 96 (64%)                 | 103 (68.7%)              | 53 (35.6%) | 84 (56.4%)             | 11 (7.4%)                               | 1 (0.7%)               | 46 (30.9%) | 90 (60.4%)             | 12 (8.1%)                               | 1 (0.7%)               |
| Tenderness         | 122 (81.3%)              | 130 (86.7%)              | 27 (18.1%) | 110 (73.8%)            | 11 (7.4%)                               | 1 (0.7%)               | 19 (12.8%) | 116 (77.9%)            | 13 (8.7%)                               | 1 (0.7%)               |
| tching             | 53 (35.3%)               | 58 (38.7%)               | 96 (64.4%) | 49 (32.9%)             | 4 (2.7%)                                | 0 (0%)                 | 91 (61.1%) | 54 (36.2%)             | 4 (2.7%)                                | 0 (0%)                 |
| Other <sup>4</sup> | 3 (2%)                   | 3 (2%)                   | NA         | 3 (100%)               | 0 (0%)                                  | 0 (0%)                 | NA         | 3 (100%)               | 0 (0%)                                  | 0 (0%)                 |

1<sup>th</sup> Missing values are not reported.
 2<sup>th</sup> Events are reported as local events; because of the design (split-face) of the study, causality of the systemic adverse events cannot be assigned.
 3<sup>th</sup> Prospective definitions for: tolerable, affected daily activity and disabling were not provided in the diary or protocol.
 4<sup>th</sup> two patients reported mild transient headache and one patient reported mild \*twitching\*; neither could be associated with a particular product.

|                    | Restylane                   | Perlane                                    |            | Restylane    | Patients             |             |            | Perlane      | Patients             |             |
|--------------------|-----------------------------|--------------------------------------------|------------|--------------|----------------------|-------------|------------|--------------|----------------------|-------------|
|                    | Total patients              | T.1.1. P. 1                                |            | Number       | of days <sup>3</sup> |             |            | Number       | of days <sup>3</sup> |             |
|                    | reporting<br>symptoms n (%) | Total patients reporting<br>symptoms n (%) | 1<br>n (%) | 2–7<br>n (%) | 8–13<br>n (%)        | 14<br>n (%) | 1<br>n (%) | 2–7<br>n (%) | 8–13<br>n (%)        | 14<br>n (%) |
| Bruising           | 70 (46.7%)                  | 74 (49.3%)                                 | 13 (18.6%) | 51 (72.9%)   | 6 (8.6%)             | 0 (0%)      | 23 (31.1%) | 44 (59.5%)   | 6 (8.1%)             | 1 (1.4%)    |
| Redness            | 87 (58%)                    | 92 (61.3%)                                 | 33 (37.9%) | 52 (59.8%)   | 2 (2.3%)             | 0 (0%)      | 38 (41.3%) | 52 (56.5%)   | 2 (2.2%)             | 0 (0%)      |
| Swelling           | 125 (83.3%)                 | 121 (80.7%)                                | 23 (18.4%) | 89 (71.2%)   | 12 (9.6%)            | 1 (0.8%)    | 22 (18.2%) | 85 (70.2%)   | 11 (9.1%)            | 3 (2.5%)    |
| Pain               | 96 (64%)                    | 103 (68.7%)                                | 27 (28.1%) | 67 (69.8%)   | 2 (2.1%)             | 0 (0%)      | 32 (31.1%) | 67 (65%)     | 2 (1.9%)             | 2 (1.9%)    |
| enderness          | 122 (81.3%)                 | 130 (86.7%)                                | 28 (23%)   | 87 (71.3%)   | 7 (5.7%)             | 0 (0%)      | 26 (20%)   | 94 (72.3%)   | 6 (4.6%)             | 4 (3.1%)    |
| tching             | 53 (35.3%)                  | 58 (38.7%)                                 | 22 (41.5%) | 27 (50.9%)   | 4 (7.5%)             | 0 (0%)      | 29 (50%)   | 26 (44.8%)   | 2 (3.4%)             | 1 (1.7%)    |
| Other <sup>4</sup> | 3 (2%)                      | 3 (2%)                                     | 3 (100%)   | 0 (0%)       | 0 (0%)               | 0 (0%)      | 3 (100%)   | 0 (0%)       | 0 (0%)               | 0 (0%)      |

Stand Data are concreted.
 Stand Data are concreted with earliest and latest time point for any reaction provided.
 Two patients reported mild transient headache and one patient reported mild "twitching"; neither could be associated with a particular product.

|                      | Restylane-L                                | Restylane                |            | Restylane              | -L Patients                             |                        |            | Restylan               | e Patients                              |                        |
|----------------------|--------------------------------------------|--------------------------|------------|------------------------|-----------------------------------------|------------------------|------------|------------------------|-----------------------------------------|------------------------|
|                      | Total patients reporting<br>symptoms n (%) | Total patients reporting | None       | Tolerable <sup>2</sup> | Affected Daily<br>Activity <sup>2</sup> | Disabling <sup>2</sup> | None       | Tolerable <sup>2</sup> | Affected Daily<br>Activity <sup>2</sup> | Disabling <sup>2</sup> |
|                      | symptoms in (%)                            | symptoms n (%)           | n (%)      | n (%)                  | n (%)                                   | n (%)                  | n (%)      | n (%)                  | n (%)                                   | n (%)                  |
| Bruising             | 35 (58.3%)                                 | 31 (51.7%)               | 25 (41.7%) | 30 (50.0%)             | 4 (6.7%)                                | 1 (1.7%)               | 29 (48.3%) | 27 (45.0%)             | 3 (5.0%)                                | 1 (1.7%)               |
| Redness              | 30 (50.0%)                                 | 28 (46.7%)               | 30 (50.0%) | 27 (45.0%)             | 2 (3.3%)                                | 1 (1.7%)               | 32 (53.3%) | 28 (46.7%)             | 0 (0.0%)                                | 0 (0.0%)               |
| Swelling             | 40 (66.7%)                                 | 36 (60.0%)               | 20 (33.3%) | 29 (48.3%)             | 10 (16.7%)                              | 1 (1.7%)               | 24 (40.0%) | 29 (48.3%)             | 7 (11.7%)                               | 0 (0.0%)               |
| <sup>2</sup> ain     | 27 (45.0%)                                 | 27 (45.0%)               | 33 (55.0%) | 24 (40.0%)             | 2 (3.3%)                                | 1 (1.7%)               | 33 (55.0%) | 26 (43.3%)             | 1 (1.7%)                                | 0 (0.0%)               |
| Tenderness           | 41 (68.3%)                                 | 39 (65.0%)               | 19 (31.7%) | 38 (63.3%)             | 2 (3.3%)                                | 1 (1.7%)               | 21 (35.0%) | 38 (63.3%)             | 1 (1.7%)                                | 0 (0.0%)               |
| tching               | 8 (13.3%)                                  | 7 (11.7%)                | 52 (86.7%) | 7 (11.7%)              | 1 (1.7%)                                | 0 (0.0%)               | 53 (88.3%) | 7 (11.7%)              | 0 (0.0%)                                | 0 (0.0%)               |
| Other <sup>3,4</sup> | 4 (6.7%)                                   | 7 (11.7%)                | NA         | NA                     | NA                                      | NA                     | NA         | NA                     | NA                                      | NA                     |

Missing values are not reported.
 Missing values are not reported.
 Prospective definitions for: tolerable, affected daily activity and disabling were not provided in the diary or protocol.
 Events are reported as local events; because of the design (split-face) of the study, causality of the systemic adverse events cannot be assigned.
 Other included lump/bump, sinus drip, small blue mark, and symptoms of vasospasm. Diary entries of bad back, chafing, cold, dryness, headache, neck pain, shadow, and throbbing/flushing could not be associated with a particular product.

|                      | Restylane-L                 | Restylane                                  |            | Restylane    | -L Patients   |             |            | Restylane    | Patients      |             |
|----------------------|-----------------------------|--------------------------------------------|------------|--------------|---------------|-------------|------------|--------------|---------------|-------------|
| ľ                    | Total patients              |                                            |            | Number       | of days3      | 27          |            | Number       | of days3      |             |
|                      | reporting<br>symptoms n (%) | Total patients reporting<br>symptoms n (%) | 1<br>n (%) | 2–7<br>n (%) | 8–13<br>n (%) | 14<br>n (%) | 1<br>n (%) | 2–7<br>n (%) | 8–13<br>n (%) | 14<br>n (%) |
| Bruising             | 35 (58.3%)                  | 31 (51.7%)                                 | 3 (8.6%)   | 28 (80.0%)   | 4 (11.4%)     | 0 (0.0%)    | 0 (0.0%)   | 25 (80.6%)   | 6 (19.4%)     | 0 (0.0%)    |
| Redness              | 30 (50.0%)                  | 28 (46.7%)                                 | 10 (33.3%) | 17 (56.7%)   | 2 (6.7%)      | 1 (3.3%)    | 9 (32.1%)  | 18 (64.3%)   | 1 (3.6%)      | 0 (0.0%)    |
| Swelling             | 40 (66.7%)                  | 36 (60.0%)                                 | 4 (10.0%)  | 29 (72.5%)   | 7 (17.5%)     | 0 (0.0%)    | 8 (22.2%)  | 21 (58.3%)   | 5 (13.9%)     | 2 (5.6%)    |
| Pain                 | 27 (45.0%)                  | 27 (45.0%)                                 | 13 (48.1%) | 11 (40.7%)   | 1 (3.7%)      | 2 (7.4%)    | 15 (55.6%) | 11 (40.7%)   | 0 (0.0%)      | 1 (3.7%)    |
| Tenderness           | 41 (68.3%)                  | 39 (65.0%)                                 | 13 (31.7%) | 20 (48.8%)   | 5 (12.2%)     | 3 (7.3%)    | 9 (23.1%)  | 25 (64.1%)   | 3 (7.7%)      | 2 (5.1%)    |
| tching               | 8 (13.3%)                   | 7 (11.7%)                                  | 7 (87.5%)  | 1 (12.5%)    | 0 (0.0%)      | 0 (0.0%)    | 6 (85.7%)  | 1 (14.3%)    | 0 (0.0%)      | 0 (0.0%)    |
| Other <sup>2,4</sup> | 4 (6.7%)                    | 7 (11.7%)                                  | 0 (0.0%)   | 2 (50.0%)    | 0 (0.0%)      | 2 (50.0%)   | 1 (14.3%)  | 5 (71.4%)    | 0 (0.0%)      | 1 (14.3%)   |

A (0.7 M)
 A (0.7 M)

|                     |                                       | l Investigator-Identified Adver<br>s per Patient per Study for the |                                       |                                     |  |  |
|---------------------|---------------------------------------|--------------------------------------------------------------------|---------------------------------------|-------------------------------------|--|--|
| Study Term          | MA-14                                 | 00-01                                                              | MA-1400-02                            |                                     |  |  |
|                     | Number of Events<br>Restylane (n=150) | Number of Events<br>Perlane (n=150)                                | Number of Events<br>Restylane (n=142) | Number of Events<br>Perlane (n=141) |  |  |
| Ecchymosis          | 9                                     | 10                                                                 | 48                                    | 44                                  |  |  |
| Edema               | 4                                     | 4                                                                  | 6                                     | 10                                  |  |  |
| Erythema            | 13                                    | 13                                                                 | 3                                     | 5                                   |  |  |
| Tenderness          | 4                                     | 4                                                                  | 7                                     | 5                                   |  |  |
| Pain                | 2                                     | 2                                                                  | 2                                     | 2                                   |  |  |
| Hyperpigmentation   | 2                                     | 3                                                                  | 0                                     | 1                                   |  |  |
| Pruritus            | 2                                     | 1                                                                  | 1                                     | 0                                   |  |  |
| Papule              | 1                                     | 0                                                                  | 2                                     | 2                                   |  |  |
| Burning             | 1                                     | 0                                                                  | 0                                     | 0                                   |  |  |
| Hypopigmentation    | 1                                     | 0                                                                  | 0                                     | 0                                   |  |  |
| Injection site scab | 3                                     | 0                                                                  | 0                                     | 0                                   |  |  |

|                     | 0. Investigator-Ident<br>( <i>Restylane</i> v. Spe |                                             | is (2 weeks or word<br>ls—All Studies for     |                                             |                                             | its)                               |
|---------------------|----------------------------------------------------|---------------------------------------------|-----------------------------------------------|---------------------------------------------|---------------------------------------------|------------------------------------|
| Study Term          | MA-1400-01<br><i>Restylane</i><br>(n=150) (%)      | MA-1400-01<br><i>Perlane</i><br>(n=150) (%) | MA-1400-02<br><i>Restylane</i><br>(n=142) (%) | MA-1400-02<br><i>Perlane</i><br>(n=141) (%) | 31GE0003<br><i>Bestylane</i><br>(n=138) (%) | 31GE0003<br>Zyplast<br>(n=138) (%) |
| Ecchymosis          | 4 (2.7%)                                           | 7 (4.6%)                                    | 14 (9.9%)                                     | 15 (10.6%)                                  | 8 (5.8%)                                    | 6 (4.3%)                           |
| Edema               | 0 (0%)                                             | 0 (0%)                                      | 2 (1.4%)                                      | 3 (2.1%)                                    | 11 (8.0%)                                   | 14 (10.1%)                         |
| Erythema            | 2 (1.3%)                                           | 2 (1.3%)                                    | 1 (0.7%)                                      | 2 (1.4%)                                    | 30 (21.7%)                                  | 37 (26.8 %)                        |
| Tenderness          | 0 (0%)                                             | 1 (0.7%)                                    | 0 (0%)                                        | 1 (0.7%)                                    | 8 (5.8%)                                    | 10 (7.2%)                          |
| Pain                | 0 (0%)                                             | 0 (0%)                                      | 1 (0.7%)                                      | 0 (0%)                                      | 4 (2.9%)                                    | 3 (2.2%)                           |
| Papule              | 1 (0.7%)                                           | 0 (0%)                                      | 2 (1.4%)                                      | 1 (0.7%)                                    | 5 (3.6%)                                    | 13 (9.4%)                          |
| Pruritus            | 1 (0.7%)                                           | 0 (0%)                                      | 1 (0.7%)                                      | 0 (0%)                                      | 4 (2.9%)                                    | 8 (5.8%)                           |
| Rash                | 0 (0%)                                             | 0 (0%)                                      | 0 (0%)                                        | 0 (0%)                                      | 1 (0.7%)                                    | 1 (0.7%)                           |
| Hyperpigmentation   | 8 (5.3%)                                           | 7 (4.7%)                                    | 0 (0%)                                        | 0 (0%)                                      | 0 (0%)                                      | 0 (0%)                             |
| Injection site scab | 1 (0.7%)                                           | 0 (0%)                                      | 0 (0%)                                        | 0 (0%)                                      | 0 (0%)                                      | 0 (0%)                             |
| Skin exfoliation    | 0 (0%)                                             | 0 (0%)                                      | 0 (0%)                                        | 0 (0%)                                      | 0 (0%)                                      | 0 (0%)                             |

| Adverse Freed   | Number of Patients with Events (%) | THE REPORT                          |      | Severity |        |
|-----------------|------------------------------------|-------------------------------------|------|----------|--------|
| Adverse Event   | n=75                               | Total Number of Events <sup>1</sup> | Mild | Moderate | Severe |
| Swelling        | 18 (24%)                           | 46                                  | 37   | 9        | 0      |
| Bruising        | 14 (19%)                           | - 33                                | 19   | 12       | 2      |
| Pain/soreness   | 4 (5%)                             | 14                                  | 12   | 2        | 0      |
| Discoloration   | 3 (4%)                             | 5                                   | 5    | 0        | 0      |
| nfection        | 1 (1%)                             | 1                                   | 0    | 0        | 1      |
| Hardness/Nodule | 2 (3%)                             | 3                                   | 2    | 1        | 0      |

\*Most patients had bilateral events at either the initial injection or touch-up. Bilateral events are counted as two events.

|            | Number of Events                              |                                             |  |  |  |  |  |
|------------|-----------------------------------------------|---------------------------------------------|--|--|--|--|--|
| Study Term | MA-1100-001                                   |                                             |  |  |  |  |  |
|            | Number of Events <i>Restylane-L</i><br>(n=60) | Number of Events <i>Restylane</i><br>(n=60) |  |  |  |  |  |
| Ecchymosis | 23                                            | 19                                          |  |  |  |  |  |
| Edema      | 24                                            | 22                                          |  |  |  |  |  |
| Erythema   | 28                                            | 27                                          |  |  |  |  |  |
| Tenderness | 23                                            | 26                                          |  |  |  |  |  |
| Pain       | 17                                            | 18                                          |  |  |  |  |  |
| Pruritus   | 6                                             | 4                                           |  |  |  |  |  |
| Papule     | 1                                             | 2                                           |  |  |  |  |  |
| Vasospasm  | 1                                             | 0                                           |  |  |  |  |  |

|                 | MA-1100-001—Rela<br>Subjects for the Nasc |    |          |
|-----------------|-------------------------------------------|----|----------|
|                 | Related                                   |    |          |
| Prior procedure | Yes                                       | No | p-value* |
| Yes             | 8 (100%)                                  | 0  | 0.004    |
| No              | 34 (65.4%)                                | 18 | 0.091    |

\* Fisher's exact test

|                                     |                                   | Table 14                          | . MA-1300-15                          | Intensity | of Adverse     | e Event, S                   | Subject Dia | ry for the | Lip Augm           | entation I                   | ndication | Study    |           |                              |             |
|-------------------------------------|-----------------------------------|-----------------------------------|---------------------------------------|-----------|----------------|------------------------------|-------------|------------|--------------------|------------------------------|-----------|----------|-----------|------------------------------|-------------|
|                                     | No Treatment<br>(N=45)            | 1st Treatment<br>(N=172)          | 2nd treatment<br>(N=93)               |           | No Trei<br>(N= |                              |             | 1s         | t Treatment<br>(N= |                              | ane       | 2nc      |           | : with <i>Resty</i><br>=93)  | lane        |
|                                     | Subjects<br>Reporting<br>Symptoms | Subjects<br>Reporting<br>Symptoms | Subjects<br>Reporting<br>Symptoms     | None      | Tolerable      | Affects<br>Daily<br>Activity | Disabling   | None       | Tolerable          | Affects<br>Daily<br>Activity | Disabling | None     | Tolerable | Affects<br>Daily<br>Activity | Disabling   |
| Maximum Se                          | verity Reported fo                | r any Diary AE                    |                                       |           |                |                              |             |            |                    |                              |           |          |           |                              |             |
| Upper and<br>Lower Lips<br>Combined | 2                                 | 167                               | 89                                    | 37 (95%)  | 2 (5%)         | 0                            | 0           | 2 (1%)     | 88 (52%)           | 62 (37%)                     | 17 (10%)  | 1 (1%)   | 60 (67%)  | 25 (28%)                     | 4 (4%)      |
| Bruising                            |                                   |                                   |                                       |           |                |                              |             |            |                    |                              |           |          |           |                              |             |
| Upper and<br>Lower Lips<br>Combined | 2                                 | 147                               | 58                                    | 37 (95%)  | 2 (5%)         | 0                            | 0           | 22 (13%)   | 109 (65%)          | 33 (20%)                     | 5 (3%)    | 31 (35%) | 48 (53%)  | 10 (11%)                     | 1 (1%)      |
| Redness                             |                                   |                                   | · · · · · · · · · · · · · · · · · · · |           |                |                              |             |            |                    |                              |           |          |           |                              |             |
| Upper and<br>Lower Lips<br>Combined | 1                                 | 130                               | 60                                    | 38 (97%)  | 1 (3%)         | 0                            | 0           | 39 (23%)   | 118 (70%)          | 12 (7%)                      | 0         | 30 (33%) | 55 (62%)  | 2 (2%)                       | 3 (3%)      |
| Swelling                            | 9 8                               |                                   |                                       |           |                |                              |             |            |                    |                              |           |          |           |                              | <i>11</i> 2 |
| Upper and<br>Lower Lips<br>Combined | 0                                 | 166                               | 89                                    | 39 (100%) | 0              | 0                            | 0           | 3 (2%)     | 90 (53%)           | 65 (38%)                     | 11 (7%)   | 1 (1%)   | 64 (71%)  | 22 (25%)                     | 3 (3%)      |
| Pain (include:                      | s burning)                        |                                   |                                       |           |                |                              |             | 4          |                    |                              |           |          |           |                              |             |
| Upper and<br>Lower Lips<br>Combined | 1                                 | 146                               | 72                                    | 38 (97%)  | 1 (3%)         | 0                            | 0           | 23 (14%)   | 111 (66%)          | 27 (16%)                     | 8 (5%)    | 18 (20%) | 55 (61%)  | 14 (16%)                     | 3 (3%)      |
| Tenderness                          |                                   |                                   |                                       |           |                |                              |             |            |                    |                              |           |          |           |                              |             |
| Upper and<br>Lower Lips<br>Combined | 1                                 | 164                               | 81                                    | 38 (97%)  | 1 (3%)         | 0                            | 0           | 5 (3%)     | 120 (71%)          | 40 (24%)                     | 4 (2%)    | 9 (10%)  | 63 (70%)  | 15 (17%)                     | 3 (3%)      |
| Itching                             |                                   |                                   |                                       |           |                |                              | _           |            |                    |                              |           |          |           |                              |             |
| Upper and<br>Lower Lips<br>Combined | 0                                 | 56                                | 23                                    | 39 (100%) | 0              | 0                            | 0           | 114 (67%)  | 51 (30%)           | 5 (3%)                       | 0         | 67 (74%) | 22 (25%)  | 1 (1%)                       | 0           |

|                             |                  | No I      | reatment at Baseline (N=        | =45)     |          |
|-----------------------------|------------------|-----------|---------------------------------|----------|----------|
|                             |                  |           | Number of Days                  |          |          |
| Location/Adverse Event      | Any              |           | 2–7                             | 8–13     | 14       |
|                             | n (%)            | n (%)     | n (%)                           | n (%)    | п (%)    |
| pper and Lower Lip Combined | 1                |           |                                 |          |          |
| Bruising                    | 2 (4%)           | 2 (100%)  | 0                               | 0        | 0        |
| Redness                     | 1 (2%)           | 1 (100%)  | 0                               | 0        | 0        |
| Swelling                    | 0                | 0         | 0                               | 0        | 0        |
| Pain (includes Burning)     | 1 (2%)           | 1 (100%)  | 0                               | 0        | 0        |
| Tenderness                  | 1 (2%)           | 1 (100%)  | 0                               | 0        | 0        |
| Itching                     | 0                | 0         | 0                               | 0        | 0        |
|                             |                  | First Tre | eatment with <i>Restylane</i> ( | N=172)   |          |
|                             |                  |           | Number of Days                  |          |          |
| Location/Adverse Event      | Any              | 1         | 2–7                             | 8–13     | 14       |
|                             | n (%)            | n (%)     | n (%)                           | n (%)    | n (%)    |
| pper and Lower Lip Combined |                  |           |                                 | -        |          |
| Bruising                    | 147 (85%)        | 7 (5%)    | 93 (63%)                        | 43 (29%) | 4 (3%)   |
| Redness                     | 130 (76%)        | 20 (15%)  | 86 (66%)                        | 23 (18%) | 1 (<1%)  |
| Swelling                    | 166 (97%)        | 3 (2%)    | 88 (53%)                        | 50 (30%) | 25 (15%) |
| Pain (includes Burning)     | 146 (85%)        | 35 (24%)  | 95 (65%)                        | 14 (10%) | 2 (1%)   |
| Tenderness                  | 164 (95%)        | 11 (7%)   | 81 (49%)                        | 49 (30%) | 23 (14%) |
| Itching                     | 55 (32%)         | 16 (29%)  | 32 (58%)                        | 7 (13%)  | 0        |
|                             |                  | Second    | Treatment with <i>Restylane</i> | ∉(N=93)  |          |
|                             |                  |           | Number of Days                  |          |          |
| Location/Adverse Event      | Any <sup>†</sup> |           | 2–7                             | 8–13     | 14       |
|                             | n (%)            | n (%)     | n (%)                           | n (%)    | n (%)    |
| pper and Lower Lip Combined |                  |           |                                 |          |          |
| Bruising                    | 59 (63%)         | 3 (5%)    | 40 (68%)                        | 16 (28%) | 0        |
| Redness                     | 60 (65%)         | 16 (27%)  | 38 (63%)                        | 5 (8%)   | 1 (2%)   |
| Swelling                    | 89 (96%)         | 10 (11%)  | 54 (61%)                        | 21 (24%) | 4 (5%)   |
| Pain (includes Burning)     | 72 (77%)         | 21 (30%)  | 43 (60%)                        | 5 (7%)   | 3 (4%)   |
| Tenderness                  | 81 (87%)         | 5 (6%)    | 52 (65%)                        | 16 (20%) | 8 (10%)  |
| Itching                     | 23 (25%)         | 10 (43%)  | 13 (57%)                        | 0        | 0        |

Duration of "other" diary symptoms could not be calculated.

| Adverse Event                    |        | nt at Baseline<br>=45) |        | it with <i>Restylane</i><br>=172) | Second Treatment with Restylane<br>(N=93) |          |  |
|----------------------------------|--------|------------------------|--------|-----------------------------------|-------------------------------------------|----------|--|
|                                  | Events | Subjects               | Events | Subjects                          | Events                                    | Subjects |  |
| Pain                             | 1      | 1 (2%)                 | 97     | 36 (21%)                          | 51                                        | 19 (20%) |  |
| Swelling                         | 0      | 0                      | 224    | 100 (58%)                         | 103                                       | 52 (56%) |  |
| Tenderness                       | 0      | 0                      | 69     | 38 (22%)                          | 29                                        | 16 (17%) |  |
| Nasopharyngitis                  | 3      | 2 (4%)                 | 9      | 9 (5%)                            | 2                                         | 2 (2%)   |  |
| Contusion (bruising/ ecchymosis) | 0      | 0                      | 131    | 76 (44%)                          | 41                                        | 26 (28%) |  |
| Headache                         | 3      | 2 (4%)                 | 17     | 12 (7%)                           | 3                                         | 3 (3%)   |  |
| Erythema                         | 0      | 0                      | 57     | 29 (17%)                          | 19                                        | 10 (11%) |  |
| Skin Exfoliation**               | 0      | 0                      | 21     | 14 (8%)                           | 2                                         | 2 (2%)   |  |

\*\*Includes sloughing of the skin, peeling, desquamation, and superficial desquamation.

|                             |                                               |               | sity of Symptoms after<br>entation Indication P |                                  |                    |
|-----------------------------|-----------------------------------------------|---------------|-------------------------------------------------|----------------------------------|--------------------|
| Reaction (N=20)             | Total subjects reporting<br>symptoms<br>n (%) | None<br>n (%) | Tolerable<br>n (%)                              | Affected Daily Activity<br>n (%) | Disabling<br>n (%) |
| Bruising                    | 17 (85%)                                      | 3 (15%)       | 13 (65%)                                        | 4 (20%)                          | 0 (0%)             |
| Redness                     | 14 (70%)                                      | 6 (30%)       | 12 (60%)                                        | 2 (10%)                          | 0 (0%)             |
| Swelling                    | 19 (95%)                                      | 1 (5%)        | 12 (60%)                                        | 7 (35%)                          | 0 (0%)             |
| Pain                        | 17 (85%)                                      | 3 (15%)       | 17 (85%)                                        | 0 (0%)                           | 0 (0%)             |
| Tenderness                  | 19 (95%)                                      | 1 (5%)        | 18 (90%)                                        | 1 (5%)                           | 0 (0%)             |
| Itching                     | 2 (10%)                                       | 18 (90%)      | 2 (10%)                                         | 0 (0%)                           | 0 (0%)             |
| Mass Formation <sup>1</sup> | 18 (90%)                                      | 2 (10%)       | 17 (85%)                                        | 1 (5%)                           | 0 (0%)             |

Documentation of mass formation was the result of a miscommunication with the subjects. Subjects were specifically instructed to record any product palpability as mass formation in their diary, whether or not the palpability was the intended feel of the product.

# **U.S. Clinical Studies**

# 31GE0003: Prospective, Randomized, Blinded, Controlled, Clinical Study

#### Design

1:1 randomized, prospective study at 6 U.S. centers, which compared the safety and effectiveness of *Restylane* and Zyplast in a "within-patient" control model of augmentation correction of bilateral nasal folds, using *Restylane* on the randomized nasal labial fold and the control treatment on the opposite nasal labial fold. Patients were partially masked; evaluating physicians were independent and masked; treating physicians were unmasked.

Effectiveness was studied with 6-month follow-up. Safety was studied with 12-month follow-up.

### Endpoints

Effectiveness

Primary:

The difference in effect of *Restylane* and Zyplast on the visual severity of the nasolabial folds, as assessed by an Evaluating Investigator at 6 months after baseline.

Secondary:

Wrinkle Severity Rating Scale (WSRS) score assessed at other follow-up points by the evaluating investigator and by the patient.

Global Aesthetic Improvement (GAI): Very much improved / much improved / improved / no change / worse, assessed at 2, 4, and 6 months by the evaluating investigator and by the patient.

Number of treatment sessions to achieve optimal cosmesis.

The primary evaluation parameter was the 5-point WSRS Score. A change in WSRS=1 was considered to be clinically significant during follow-up. Baseline was defined to begin at the follow-up demonstrating that optimal correction had been sustained for 2 weeks.

Optimal correction was defined to be the best cosmetic result obtainable, as determined by the evaluating physician. A specific, objective score or goal for correction was not defined; 2 injectable implant sessions were expected.

#### **Outcomes**

#### **Demographics:**

The study enrolled a population of predominately healthy, female, Caucasian non-smokers with history of prior facial aesthetic procedures and minimal sun exposure. There were few men or other racial/ethnic groups; few smokers or patients with extensive sun exposure.

| • Gender                      |     |         | <ul> <li>Tobacco use</li> </ul>  |     |         |
|-------------------------------|-----|---------|----------------------------------|-----|---------|
| Male:                         | 9   | (6.6%)  | Non-smokers                      | 118 | (86.1%) |
| Female:                       | 128 | (93.4%) | Smokers:                         | 19  | (13.9%) |
|                               |     |         | ~ ~                              |     |         |
| <ul> <li>Ethnicity</li> </ul> |     |         | <ul> <li>Sun Exposure</li> </ul> |     |         |
| Caucasian:                    | 122 | (89.0%) | None:                            | 83  | (60.6%) |
| Black:                        | 2   | (1.5%)  | Natural Sun:                     | 52  | (38.0%) |
| Asian:                        | 2   | (1.5%)  | Artificial:                      | 2   | (1.5%)  |
| Hispanic:                     | 11  | (8.0%)  |                                  |     |         |

#### Effectiveness

Primary:

Based on the per patient evaluation, the WSRS scores at 6 months by the evaluating investigator demonstrated that WSRS for

| <i>Restylane</i> was lower (better) than Control: | in 78 patients |
|---------------------------------------------------|----------------|
| Restylane was equal to Control:                   | in 46 patients |
| Restylane was higher (worse) than Control:        | in 13 patients |

For the entire cohort, however, the Mean of the WSRS Score by evaluating investigator demonstrated that while there was essentially no difference between *Restylane* and Control-treated cohort sides at pre-treatment (0.02 units WSRS) and baseline (0.01 units WSRS), for the cohort of 134 patients, there was a difference of 0.58 units of WSRS at 6 months.

| Table 18. Blinded Evaluator Mean Wrinkle Severity Scores |     |           |         |                     |  |  |  |  |  |
|----------------------------------------------------------|-----|-----------|---------|---------------------|--|--|--|--|--|
|                                                          | N   | Restylane | Control | Absolute Difference |  |  |  |  |  |
| Pre-treatment                                            | 138 | 3.29      | 3.31    | 0.02                |  |  |  |  |  |
| Baseline                                                 | 138 | 1.80      | 1.79    | 0.01                |  |  |  |  |  |
| 6 months                                                 | 134 | 2.36      | 2.94    | 0.58                |  |  |  |  |  |

## MA-1400-02: Prospective, Randomized, Blinded, Controlled Clinical Study

### <u>Design</u>

1:1 randomized, prospective study at 17 U.S. centers, which compared the safety and effectiveness of *Restylane* and *Perlane* following treatment to baseline condition. Patients were randomized to either *Restylane* or *Perlane* treatment. A touch-up was allowed 2 weeks after initial treatment. Patients were partially masked; evaluating physicians were independent and masked; treating physicians were unmasked.

Effectiveness was studied with 6 months follow-up. Safety was studied with 6 months follow-up.

#### **Endpoints**

Effectiveness

Primary:

The difference in effect of *Restylane* at week 12 versus baseline condition on the visual severity of the nasolabial folds, as assessed by the Blinded Evaluator.

The primary study endpoint was wrinkle severity 12 weeks after optimal correction was achieved. Wrinkle severity was evaluated on a five-step validated Wrinkle Severity Rating Scale (WSRS) (i.e., none, mild, moderate, severe, extreme) by a live evaluator blinded to treatment. Patient success was defined as maintaining at least a one point improvement on the WSRS at 12 weeks after optimal correction was achieved. The percent of patient successes were calculated for each treatment group. Each group was compared to its own baseline, with no comparison of *Restylane* to *Perlane*.

#### Secondary:

Wrinkle Severity Rating Scale (WSRS) assessed at other follow-up points (2, 6, and 24 weeks after optimal correction) by the Blinded Evaluator, the investigator and the patient and compared to baseline score by the same evaluator. Duration of effect was defined as 6 months or time point, if earlier, at which less than 50% of patients had at least a 1-grade response remaining in both nasolabial folds (NLFs).

Safety assessments included: collection of patient symptoms in a 14-day diary; investigator evaluation of adverse events at 72 hours, and at 2, 6, 12, and 24 weeks; development of humoral or cell-mediated immunity; and the relationship of adverse events to injection technique.

### Outcomes

### **Demographics**:

The study enrolled 283 (i.e., 142 *Restylane* and 141 *Perlane*) patients with moderate to severe NLF wrinkles. The patients were predominantly healthy ethnically diverse females. Bilateral NLFs and oral commissures were corrected with 2.1 mL to 5.2 mL of *Restylane*. The greatest amount used in any patient was 8.8 mL.

Gender – Female: 266 (94%); Male: 17 (6%) Ethnicity – White: 226 (80%); Hispanic or Latino: 31 (11%); African American: 23 (8%); Asian: 3 (1%)

### Efficacy:

The results of the blinded evaluator assessment of NLF wrinkle severity for *Restylane* and control (*Perlane*) are presented in Table 19. In the primary effectiveness assessment at 12 weeks, 77% of the *Restylane* and 87% of the control patients had maintained at least a 1 point improvement over baseline.

| Table 19. Blinded Evaluator Wrinkle Severity Response Scores |                                     |                                                                                       |                                   |                                                                                  |  |  |  |  |  |
|--------------------------------------------------------------|-------------------------------------|---------------------------------------------------------------------------------------|-----------------------------------|----------------------------------------------------------------------------------|--|--|--|--|--|
| Time point                                                   | No. of <i>Restylane</i><br>Patients | No. of <i>Restylane</i><br>Pts. maintaining ≥ 1 Unit<br>Improvement of<br>NLF on WSRS | No. of <i>Perlane</i><br>Patients | No. of <i>Perlane</i><br>Pts. maintaining ≥1 Un<br>Improvement of<br>NLF on WSRS |  |  |  |  |  |
| 6 weeks                                                      | 136                                 | 113 (83%) <sup>1</sup>                                                                | 136                               | 121 (89%) <sup>1</sup>                                                           |  |  |  |  |  |
| 12 weeks                                                     | 140                                 | 108 (77%)1                                                                            | 141                               | 122 (87%) <sup>1</sup>                                                           |  |  |  |  |  |
| 24 weeks                                                     | 140                                 | 103 (74%) <sup>1</sup>                                                                | 138                               | 87 (63%) <sup>1</sup>                                                            |  |  |  |  |  |

<sup>1</sup> All p-values < 0.0001 based on t-test compared to baseline condition

### **Antibody Testing:**

15/142 (10.6%) patients displayed a pre-treatment antibody response against *Restylane* (which was believed to be related to co-purifying *Streptococcus* capsule antigens). One patient also developed measurable increase in antibody titer after *Restylane* injection. 7/21 (33.3%) patients with antibodies against *Restylane* had adverse events at the injection site, which was similar to the local adverse event rate observed in the entire *Restylane* population (i.e., 53/142 (37%)). No severe events were noted and the patient who developed an antibody response after *Restylane* injection did not experience any adverse event at the injection site. Immediate type skin testing demonstrated that no patient developed IgE to *Restylane*. Post-exposure histopathology of skin biopsies of an implant site on each patient demonstrated that no patient developed cell-mediated immunity to *Restylane*.

# MA-1400-01: Prospective, Randomized, Blinded, Controlled Clinical Study

### Design

1:1 randomized, prospective study at 10 U.S. centers, which compared the safety and effectiveness of *Restylane* and *Perlane* following treatment to baseline condition in 150 patients with pigmented skin and predominantly African-American ethnicity. Patients were randomized to *Restylane* or *Perlane* treatment in a "within-patient" model of augmentation correction of bilateral nasolabial folds (NLFs) and oral commissures with one treatment assigned to one side and the other treatment to the other side. A touch-up was allowed 2 weeks after initial treatment. Patients and treating physicians were partially masked. Evaluations were performed by live investigator assessment for the primary analysis.

Effectiveness was studied with 6 months follow-up. Safety was studied with 6 months follow-up.

### **Endpoints**

Effectiveness Primary: The difference in effect of *Restylane* at week 12 versus baseline condition on the visual severity of the NLFs.

The primary study endpoint was wrinkle severity 12 weeks after optimal correction was achieved. Wrinkle severity was evaluated with a five-step validated Wrinkle Severity Rating Scale (WSRS) (i.e., none, mild, moderate, severe, extreme) by an on-site blinded evaluator. Patient success was defined as maintaining at least a one point improvement on the WSRS at 12 weeks after optimal correction was achieved. The percent of patient successes was calculated for each group. Each treatment group was compared to its own baseline, with no comparison of *Restylane* to *Perlane*.

#### Secondary:

Wrinkle Severity Rating Scale (WSRS) was assessed at other follow-up points (2, 6, and 24 weeks after optimal correction) by the investigator and the patient and compared to baseline score by the same evaluator. A photographic assessment of patient outcomes was also performed. Duration of effect was defined as 6 months or time point, if earlier, at which less than 50% of patients had at least a 1-grade response at both nasolabial folds.

Safety assessments included: collection of patient symptoms in a 14-day diary; investigator evaluation of adverse events at 72 hours, and at 2, 6, 12, and 24 weeks; development of humoral or cell-mediated immunity; and the relationship of adverse events to injection technique.

### **Outcomes**

### **Demographics**:

The study enrolled 150 patients with moderate to severe NLF wrinkles. The patients were predominantly healthy African-American females.

Gender – Female: 140/150 (93%); Male 10/150 (7%)

Ethnicity – White: 2 (1.3%); Hispanic or Latino: 9 (6%); African-American: 137 (91%); American Indian: 2 (1.3%)

Fitzpatrick Skin Type – I to III: 0 (0%); IV: 44 (29%); V: 68 (45%); VI: 38 (25%)

### **Efficacy:**

The results of the live blinded evaluator assessment of wrinkle severity for *Restylane* and control (*Perlane*) are presented in Table 20 and are based on the Intent-to-Treat analysis. In the primary effectiveness assessment at 12 weeks, 93% of the *Restylane*-treated and 92% of the *Perlane*-treated NLF maintained at least a 1 point improvement over baseline.

| Table 20. Live Evaluator Wrinkle Severity Response Scores |                    |                                                                              |                                                |                                                                                         |                                              |  |  |  |  |  |
|-----------------------------------------------------------|--------------------|------------------------------------------------------------------------------|------------------------------------------------|-----------------------------------------------------------------------------------------|----------------------------------------------|--|--|--|--|--|
| Time point                                                | No. of<br>patients | No. of <i>Restylane</i><br>Pts. maintaining<br>1 Unit Improvement<br>on WSRS | 95% <i>Restylane</i><br>Confidence<br>Interval | No. of <i>Perlane</i><br>Pts. maintaining <sup>1</sup><br>1 Unit Improvement<br>on WSRS | 95% <i>Perlane</i><br>Confidence<br>Interval |  |  |  |  |  |
| 6 weeks                                                   | 148                | 142 (96%) <sup>1</sup>                                                       | 92-99%                                         | 140 (95%) 1                                                                             | 90-99%                                       |  |  |  |  |  |
| 12 weeks                                                  | 149                | 139 (93%) <sup>1</sup>                                                       | 89-98%                                         | 137 (92%) 1                                                                             | 87-97%                                       |  |  |  |  |  |
| 24 weeks                                                  | 147                | 108 (73%) <sup>1</sup>                                                       | 66-81%                                         | 104 (71%) 1                                                                             | 63-77%                                       |  |  |  |  |  |

<sup>&</sup>lt;sup>1</sup>All p-values < 0.0001 based on t-test compared to baseline condition

## **Antibody Testing:**

9/150 (6%) patients displayed a pre-treatment antibody response against *Restylane* (which was believed to be related to co-purifying *Streptococcus* capsule antigens). No patients developed a measurable increase in antibody titer after *Restylane* injection. 1/6 (17%) patients with antibodies against *Restylane* had adverse events at the injection site as compared to the local adverse event rate observed in the entire *Restylane* population (i.e., 28/150 (18.7%)). All the adverse events in the patients with a humoral response against *Restylane* were mild in severity. Immediate type skin testing demonstrated that no patient developed IgE to *Restylane*. Post-exposure histopathology of skin biopsies of an implant site on each patient demonstrated that no patient developed cell-mediated immunity to *Restylane*.

# **MA-04-003**

The duration of effectiveness of *Restylane* for correction of nasolabial folds (NLF) was evaluated in a randomized, evaluator-blinded, multi-center study. *Restylane* was shown to have an overall duration of effectiveness of 18 months from baseline following re-treatment at 4.5 or 9 months.

# MA-04-003: Randomized Clinical Study

### Design

Randomized, evaluator-blinded study at 3 U.S. centers, which compared the safety and effectiveness of *Restylane* using two re-treatment schedules. Initially *Restylane* was injected in both nasolabial folds (NLF). Subsequently, one NLF was re-treated at 4.5 months after the initial treatment. The contralateral NLF was treated with *Restylane* and re-treated at 9 months ( $\pm$  1 week). The Blinded Evaluators were blinded to the re-treatment schedule while patients and treating physicians were not.

Effectiveness was studied at 18 months after the initial injection (i.e., either 9 or 13.5 months after the second treatment).

### **Endpoints**

Effectiveness

Primary:

The difference in effect of *Restylane* injected 4.5 or 9 months after the initial treatment on the visual severity of the nasolabial folds was assessed by an Evaluating Investigator at 18 months after the baseline treatment. The primary study endpoint was the proportion of patients with at least one grade improvement in the Wrinkle Severity Rating Scale (WSRS) from baseline as assessed by the Blinded Evaluator at the 18 month visit.

#### Secondary:

The Wrinkle Severity Rating Scale (WSRS) score was assessed by the evaluating investigator at all follow-up visits prior to the 18 month visit and at all visits by patients and independent photographic reviewers.

Global Aesthetic Improvement Scale (GAIS) comparing the pre-treatment appearance at all followup visits up to 18 months, was determined by the treating investigator and patient. The GAIS is a 5point scale for assessing global aesthetic improvement: "very much improved / much improved / improved / no change / worse."

#### Safety

Severity and duration of injection site reactions and adverse events were recorded.

#### Outcomes

#### **Demographics:**

The study enrolled an adult population of predominately Caucasian, healthy, non-smoking females.

| Number of<br>Patients | Ag        | le         | Gender |               | Ra       | Race          |     | Prior<br>Augmentation<br>to NLF |     | History of<br>Tobacco Use |     | History of Sun<br>Exposure |  |
|-----------------------|-----------|------------|--------|---------------|----------|---------------|-----|---------------------------------|-----|---------------------------|-----|----------------------------|--|
| 75                    | Mean ± SD | 53.8 ± 8.4 | Male   | 5<br>(6.7%)   | White    | 50<br>(66.7%) | Yes | 6<br>(8.0%)                     | No  | 55<br>(73.3%)             | No  | 63<br>(84.0%)              |  |
|                       | Median    | 54         | Female | 70<br>(93.3%) | Black    | 3<br>(4.0%)   | No  | 69<br>(92.0%)                   | Yes | 20<br>(26.7%)             | Yes | 12<br>(16.0%)              |  |
|                       | Minimum   | 26         |        |               | Hispanic | 22<br>(29.3%) |     |                                 | ,   |                           |     |                            |  |
|                       | Maximum   | 73         |        |               |          |               |     |                                 |     |                           |     |                            |  |

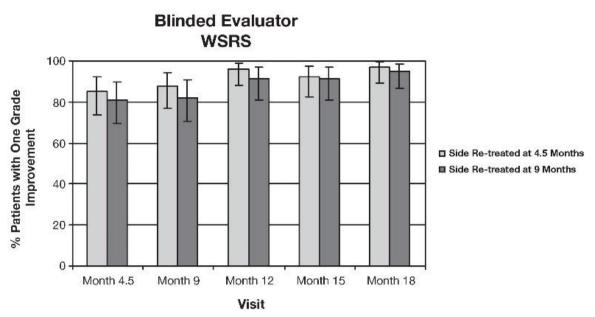
|                          | SCR/TRT | Touch-up          | Wk2 | M4.5 | M9 | M12 | M15 | M18 |
|--------------------------|---------|-------------------|-----|------|----|-----|-----|-----|
| Enrolled                 | 75      | 1.00              | 75  | 75   | 75 | 75  | 75  | 75  |
| Withdrew Consent (total) | 0       | 120               | 1   | 5    | 6  | 6   | 6   | 7   |
| Lost to Follow-up        | 0       |                   | 0   | 2    | 4  | 4   | 4   | 4   |
| Missed Visit             | 0       | ( <del>1</del> 7) | 2   | 1    | 0  | 1   | 1   | 1   |
| Actual                   | 75      | 44                | 72  | 67   | 65 | 64  | 64  | 64  |

## Volume (mL) of Restylane Treatment Used by Visit

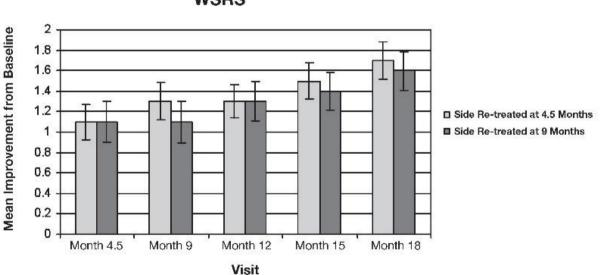
| Visit                      | Side Assigned to Re-treatment at 4.5 Months | Side Assigned to Re-treatment at 9 Months |  |  |
|----------------------------|---------------------------------------------|-------------------------------------------|--|--|
| Baseline                   | · · · · ·                                   |                                           |  |  |
| Ν                          | 75                                          | 75                                        |  |  |
| Mean ± SD                  | 1.1 ± 0.61                                  | $1.1 \pm 0.56$                            |  |  |
| Median                     | 1.0                                         | 1.0                                       |  |  |
| Minimum                    | 0.1                                         | 0.2                                       |  |  |
| Maximum                    | 2.5                                         | 2.5                                       |  |  |
| Touch-up Visit             |                                             |                                           |  |  |
| Ν                          | 44                                          | 44                                        |  |  |
| Mean ± SD                  | 0.5 ± 0.22                                  | $0.5 \pm 0.21$                            |  |  |
| Median                     | 0.5                                         | 0.5                                       |  |  |
| Minimum                    | 0.2                                         | 0.2                                       |  |  |
| Maximum                    | 1.0                                         | 1.0                                       |  |  |
| Re-treatment Visit (4.5 Me | onths/9 months)                             |                                           |  |  |
| Ν                          | 67                                          | 63                                        |  |  |
| Mean ± SD                  | 0.7 ± 0.33                                  | $0.7 \pm 0.36$                            |  |  |
| Median                     | 0.8                                         | 0.6                                       |  |  |
| Minimum                    | 0.2                                         | 0.1                                       |  |  |
| Maximum                    | 1.8                                         | 2.0                                       |  |  |

### Effectiveness

The results of the blinded evaluator assessment of NLF wrinkle severity for patients treated at baseline, 4.5 or 9 months is presented in the Figure below for patient outcomes at 4.5, 9, 12, 15 and 18 months after initial treatment.



At 18 months after the initial treatment, the blinded evaluator determined that 97% of the NLFs retreated at 4.5 months displayed at least 1 WSRS grade improvement over baseline, with a mean change in wrinkle severity score of 1.7 units. At 18 months after the initial treatment, the blinded evaluator determined that 95% of the NLFs re-treated at 9 months displayed at least 1 WSRS grade improvement over baseline, with a mean change in wrinkle severity score of 1.6 units.



Blinded Evaluator WSRS

## MA-1100-001: Randomized, Blinded, Controlled Clinical Study

### Design

1:1 randomized, prospective study at 3 U.S. centers, which compared the safety, tolerability, and pain reduction of *Restylane-L* compared to *Restylane* in 60 patients. Patients were randomized to *Restylane-L* or *Restylane* treatment in a "within-patient" model of bilateral nasolabial folds (NLFs) correction, with one treatment assigned to one side and the other treatment to the remaining side. Patients and treating physicians were blinded; evaluating physicians were independent and blinded. The study included 53.3% of patients with darker skin types based on classification of Fitzpatrick Skin Types IV, V, or VI (35% Skin Type IV and 18.3% Skin Type V or VI).

Pain was assessed by each patient for each treatment site independently on the Visual Analog Scale (VAS) at the end of injection and at 15-minute intervals for 60 minutes post-treatment. Patient assessment of appearance using the Global Aesthetic Improvement Scale (GAIS) (Very much improved / much improved / no change / worse) was performed at the Day 14 visit. Safety was studied with 14-day follow-up.

#### Endpoints

#### Primary:

The proportion of patients that had a within-patient difference in the VAS (*Restylane – Restylane-L*) of at least 10 mm at injection together with a 95% confidence interval. The objective was to show that the confidence interval lay above 50%.

#### Secondary:

The proportion of patients that had a within-patient difference in VAS of at least 10 mm at postinjection time points (15, 30, 45 and 60 minutes after injection) together with a 95% confidence interval, the mean VAS by treatment and within-patient difference in VAS at each time point, the comparison of VAS between *Restylane-L* and *Restylane*, at each time point, and patient assessment on GAIS by treatment.

Safety assessments included: collection of patient symptoms in a 14-day diary and investigator evaluation of adverse events at 14 days.

#### Outcomes

#### **Demographics:**

The study enrolled 60 patients with moderate to severe NLF wrinkles. The patients were predominantly healthy ethnically diverse females.

Gender – Female: 58 (96.7%); Male: 2 (3.3%)

Ethnicity – White: 34 (56.7%); Hispanic or Latino: 21 (35.0%); African American: 3 (5.0%); Asian: 1 (1.7%); Other: 1 (1.7%)

Fitzpatrick Skin Type- Type I-III; 28 (46.7 %); Type IV: 21 (35.0%); Type V and VI: 11 (18.3%)

# Volume:

The mean volume of *Restylane-L* per wrinkle was 1.24 mL. The mean volume of *Restylane* per wrinkle was 1.23 mL.

| Volume Injected per Wrinkle (mL) (Study MA-1100-001) |    |       |             |       |        |      |  |
|------------------------------------------------------|----|-------|-------------|-------|--------|------|--|
| Transforment                                         |    |       | Volume (mL) |       |        |      |  |
| Treatment                                            | n  | Mean  | Std         | Min   | Median | Max  |  |
| Restylane-L per NLF                                  | 60 | 1.24  | 0.54        | 0.60  | 1.00   | 3.00 |  |
| Restylane per NLF                                    | 60 | 1.23  | 0.55        | 0.60  | 1.00   | 3.00 |  |
| Difference within patient*                           | 60 | -0.01 | 0.18        | -0.50 | 0.00   | 0.40 |  |

\*Restylane volume – Restylane-L volume

Abbreviations: n=number of patients; std=standard deviation; Min=minimum; Max=maximum

Primary: The primary efficacy analysis for pain reduction showed that 71.7% of patients had a within-patient difference in VAS (*Restylane* minus *Restylane-L*) of at least 10 mm at the time of injection. The primary objective was met, since statistically more than 50% of patients had at least 10 mm lower score on VAS on the side treated with *Restylane-L* (confidence interval was 58.6 to 82.5). At 15 minutes post-injection, 46.7% still had a within-patient difference in VAS of at least 10 mm.

| Treatment Difference (Δ) in VAS ( <i>Restylane</i> Side – <i>Restylane-L</i> Side) —<br>ITT Population (Study MA-1100-01) |                       |                                                  |      |         |         |
|---------------------------------------------------------------------------------------------------------------------------|-----------------------|--------------------------------------------------|------|---------|---------|
|                                                                                                                           | No. of patients       | Number of patients with $\Delta > 10 \text{ mm}$ |      |         |         |
| Time point                                                                                                                | with<br>assessments** | n                                                | %    | 95% LCL | 95% UCL |
| Treatment*                                                                                                                | 60                    | 43                                               | 71.7 | 58.6    | 82.5    |
| 15 Minutes                                                                                                                | 60                    | 28                                               | 46.7 | 33.7    | 60.0    |
| 30 Minutes                                                                                                                | 60                    | 17                                               | 28.3 | 17.5    | 41.4    |
| 45 Minutes                                                                                                                | 60                    | 10                                               | 16.7 | 8.3     | 28.5    |
| 60 Minutes                                                                                                                | 60                    | 4                                                | 6.7  | 1.8     | 16.2    |

\* Primary endpoint

\*\*Denominator (N), %=100\*n/N; UCL=upper confidence limit; LCL=lower confidence limit

Secondary: Both pain scores decreased over time, but the mean within-patient difference on VAS (*Restylane – Restylane-L*) was statistically significantly larger than zero at all time points (at injection and at 15, 30, 45 and 60 minutes post-injection).

| T-9208002-93 | VAS pain by tr | eatment (mm) |                  | p-value** |  |
|--------------|----------------|--------------|------------------|-----------|--|
| Time point   | Restylane-L    | Restylane    | difference (mm)* |           |  |
| Treatment    | 14.7           | 44.9         | 30.3             | < 0.001   |  |
| 15 Minutes   | 6.1            | 23.2         | 17.2             | < 0.001   |  |
| 30 Minutes   | 2.5            | 11.7         | 9.2              | < 0.001   |  |
| 45 Minutes   | 1.4            | 7.0          | 5.6              | < 0.001   |  |
| 60 Minutes   | 1.0            | 3.2          | 2.2              | < 0.001   |  |

\* Within-patient difference (Restylane side - Restylane-L side), \*\* One-sample T-test

At Day 14, subjects showed improvement from baseline: 100% on the *Restylane-L* side of the face and 98.3% on the *Restylane* side of the face.

|                        | GAIS        |      |           |      |  |
|------------------------|-------------|------|-----------|------|--|
| Category               | Restylane-L |      | Restylane |      |  |
|                        | n           | %    | Π         | %    |  |
| Very Much Improved (4) | 17          | 28.3 | 18        | 30.0 |  |
| Much Improved (3)      | 29          | 48.3 | 29        | 48.3 |  |
| Improved (2)           | 14          | 23.3 | 12        | 20.0 |  |
| No Change (1)          |             | 0.0  | 1         | 1.7  |  |
| Worse (0)              |             | 0.0  | 1-        | 0.0  |  |

### MA-1300-15

The safety and effectiveness of *Restylane* for lip fullness augmentation was evaluated in a randomized, evaluator blinded, no treatment controlled study.

### MA-1300-15: Randomized Clinical Study

### <u>Design</u>

This was a randomized, evaluator blinded, no treatment as a control study of 180 subjects who were seeking lip fullness augmentation at 12 investigational centers. At entry of the study, subjects were randomized in a 3:1 ratio to (1) *Restylane* treatment or (2) no treatment. The study recruited a minimum of 30 subjects with darker skin types based on classification of Fitzpatrick skin types IV, V, or VI. Each lip qualified by MLFS score was analyzed for effectiveness and all lips were analyzed for safety. Subjects randomized to treatment at baseline were re-treated at 6 months and subjects randomized to no treatment at baseline received their first treatment at 6 months. The safety of all subjects was then monitored for one month after the 6 month treatment.

### **Endpoints**

Effectiveness

Primary:

The primary effectiveness objective was to identify whether *Restylane* was more effective in lip augmentation than no treatment. This was determined by the blinded evaluator assessment of lip fullness at 8 weeks after the first treatment as compared to the baseline assessment by the treating investigator, separately in the upper and lower lips (co-primary endpoints), using separate 5-grade Medicis Lip Fullness Scales (MLFS) with photoguides for each (one scale for upper lip and one scale for lower lip).

Treatment success was defined as at least a one grade improvement in the MLFS for the blinded evaluator assessments at Week 8 (as compared to the treating investigator's baseline assessment of the MLFS) for both the upper and lower lips.

The primary safety objective was to define the incidence of all adverse events; including subject complaints reported during the first fourteen days after treatment as recorded in the subject diary; safety assessments at the 72 hour visits; treating investigator assessments at 2, 4, 8, 12, 16, 20, 24 weeks as well as 2 and 4 weeks after the 6 month treatment; and any reported or observed adverse events.

### Secondary:

Secondary effectiveness objectives included:

- Assessment of lip fullness augmentation after treatment with *Restylane* as compared to no treatment, as measured by the blinded evaluator, treating investigator, and IPR at post-baseline time points as compared to the baseline assessment. Response was determined by at least one grade improvement from baseline in the upper and lower lips using the MLFS.
- Identification of lip improvement at each time point after treatment with *Restylane* as compared to no treatment using the GAIS by the treating investigator and the subject. Response is defined as a GAIS rating of "improved" or better in the upper or lower lips.

The secondary safety objectives included assessment of lip texture, firmness, symmetry, product palpability, mass formation, lip movement, function, and sensation.

#### **Demographics:**

The study enrolled an adult population of predominately Caucasian healthy females.

| Characteristics | Total (N=180) |
|-----------------|---------------|
| Age (years)     |               |
| n               | 180           |
| Mean (S.D.)     | 47.6 (10.6)   |
| Median          | 50.0          |
| Minimum         | 18            |
| Maximum         | 65            |
| Gender          |               |
| Male            | 1 (<1%)       |
| Female          | 179 (99%)     |

| Characteristics                  | Total (N=180) |  |
|----------------------------------|---------------|--|
| Race                             |               |  |
| American Indian/Alaskan Native   | 2 (1%)        |  |
| Black/African American           | 2 (1%)        |  |
| Native Hawaiian/Pacific Islander | 1 (<1%)       |  |
| Asian                            | 0             |  |
| White                            | 169 (94%)     |  |
| Other                            | 6 (3%)        |  |
| Ethnicity                        |               |  |
| Not Hispanic or Latino           | 161 (89%)     |  |
| Hispanic or Latino               | 19 (11%)      |  |
| Fitzpatrick Skin                 |               |  |
| I, II, and III                   | 139 (77%)     |  |
| IV and V                         | 41 (23%)      |  |

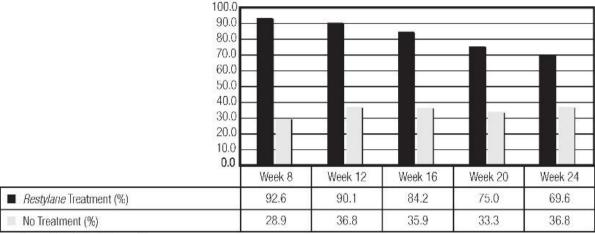
Volume (mL) of Restylane used:

|                                      | Initial Ti             | reatment                                       | 6 Month Treatment                         |                                                |  |
|--------------------------------------|------------------------|------------------------------------------------|-------------------------------------------|------------------------------------------------|--|
| Assessment<br>(upper and lower lips) | No Treatment<br>(N=45) | <i>Restylane</i><br>(1st Treatment)<br>(N=135) | No Treatment<br>(1st Treatment)<br>(N=45) | <i>Restylane</i><br>(2nd Treatment)<br>(N=135) |  |
| Volume of Injection (mL) (i          | ncludes treatment and  | touch up)                                      |                                           |                                                |  |
| n                                    |                        | 135                                            | 37                                        | 93                                             |  |
| Mean (S.D.)                          |                        | 2.853 (0.984)                                  | 2.387 (1.380)                             | 1.783 (0.921)                                  |  |
| Median                               | 120 C                  | 3.000                                          | 2.250                                     | 1.700                                          |  |
| Minimum                              |                        | 0.60                                           | 0.60                                      | 0.03                                           |  |
| Maximum                              |                        | 5.60                                           | 8.00                                      | 5.00                                           |  |

#### Effectiveness

The purpose of this study was to evaluate the safety and effectiveness of *Restylane* for soft tissue augmentation of the lips. The results confirm that *Restylane* is highly effective for adding fullness to both the upper and lower lips for at least 6 months.

The results of the blinded evaluator MLFS assessments of lip fullness are presented in the figure below for subject outcomes 8, 12, 16, 20, and 24 weeks.



Proportion (%) of MLFS Responders Measured by the Blinded Evaluator

p-value < 0.001 for all time points

Subjects assessed lip improvement at each time point after treatment with a 7-point non-validated GAIS. When upper and lower lip outcomes were combined, the following percentage of *Restylane* subjects assessed themselves as improved or better from Baseline: 97.7% (Week 2), 99.2% (Week 4), 96.7% (Week 8), 91.7% (Week 12), 85.0% (Week 16), 76.1% (Week 20), and 74.1% (Week 24). No patients in the No Treatment group assessed themselves as improved from Baseline at any visit.

80% of the eligible subjects elected to receive re-treatment at Week 24 which suggests that subjects believed that the safety concerns associated with *Restylane* lip injections were less than the aesthetic value provided by the device.

# MA-1300-13K

<u>Design</u>

A prospective, open label, single center, blinded evaluator study in 20 subjects

### **Endpoints**

The effectiveness evaluation parameter was the Global Aesthetic Improvement Scale (GAIS)

To assess the incidence and severity of adverse experiences from Restylane when used in the lips

### Outcomes

A total of 20 subjects (2 male, 18 female) were enrolled and 19 subjects completed the study. One 80 year old subject died during the study due to cardio-respiratory arrest. Mean age was 52.8 years old. Seventeen subjects were white.

At 12 weeks, 7/19 (37%) subjects were rated as improved on their GAIS assessment by the Blinded Evaluator.

| Parameter                                                       | N  | n  | Subjects<br>with Lip<br>Improvement | Percent | 90% CI       | p-value1 |
|-----------------------------------------------------------------|----|----|-------------------------------------|---------|--------------|----------|
| Lip Improvement Using the<br>Blinded Evaluator's Assessment'    | 20 | 19 | 7                                   | 37%     | (0.19, 0.58) | 0.820    |
| Lip Improvement Using the<br>Treating Investigator's Assessment | 20 | 19 | 19                                  | 100%    | (0.85, 1.00) | <0.001   |
| Lip Improvement Using the<br>Subject's Assessment               | 20 | 17 | 17                                  | 100%    | (0.84, 1.00) | <0.001   |

At 12 weeks, all (100%) subjects rated themselves as improved on their GAIS assessment.

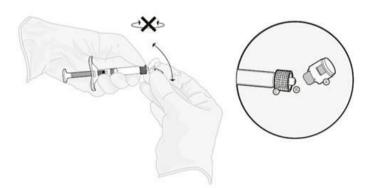
<sup>1</sup> Due to the protocol deviation, the live blinded evaluator's assessment was a photo assessment.

|       | Mean Volume Used |                          |
|-------|------------------|--------------------------|
| Lip   | Statistic        | Volume of Injection (mL) |
| Upper | N                | 20                       |
|       | Mean (S.D.)      | 0.82 (0.30)              |
|       | Median           | 0.73                     |
|       | Min, Max         | 0.08, 1.40               |
| Lower | N                | 20                       |
|       | Mean (S.D.)      | 0.88 (0.37)              |
|       | Median           | 0.80                     |
|       | Min, Max         | 0.05, 1.80               |
| Total | N                | 20                       |
|       | Mean (S.D.)      | 1.69 (0.62)              |
|       | Median           | 1.60                     |
|       | Min, Max         | 0.13, 3.20               |

### **DIRECTIONS FOR ASSEMBLY**

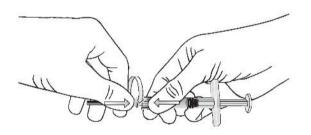
Hold the syringe on the ribbed part (C) of the white closure system (luer-lock adapter). With your other hand, take hold of the white cap (A) at the end of the closure system and gently tilt back and forth carefully until cap disconnects and can be pulled off (seal will be broken). Do not rotate.

Do not touch the syringe tip (B) to keep it sterile.



### ASSEMBLY OF NEEDLE TO SYRINGE

Use the thumb and forefinger to hold firmly around both the glass syringe barrel and the luer-lock adapter. Grasp the needle shield with the other hand. To facilitate proper assembly, both push and rotate firmly.



### **PRE-TREATMENT GUIDELINES**

Prior to treatment, the patient should avoid taking aspirin, nonsteroidal anti-inflammatory medications, St. John's Wort, or high doses of Vitamin E supplements. These agents may increase bruising and bleeding at the injection site.

# TREATMENT PROCEDURE

- 1. It is necessary to counsel the patient and discuss the appropriate indication, risks, benefits and expected responses to the *Restylane-L* treatment. Advise the patient of the necessary precautions before commencing the procedure.
- 2. Assess the patient's need for appropriate anesthetic treatment for managing comfort, i.e., topical anesthetic, local or nerve block.
- 3. The patient's face should be washed with soap and water and dried with a clean towel. Cleanse the area to be treated with alcohol or another suitable antiseptic solution.
- 4. Sterile gloves are recommended while injecting Restylane-L.
- 5. Before injecting, press rod carefully until a small droplet is visible at the tip of the needle.

- 6. After insertion of the needle, and just before injection, the plunger rod should be withdrawn slightly to aspirate and verify that the needle is not intravascular.
- 7. Restylane-L is administered using a thin gauge needle (29 G x <sup>1</sup>/<sub>2</sub>"). The needle is inserted at an approximate angle of 30° parallel to the length of the wrinkle, fold, or lip. For nasolabial folds, *Restylane-L* should be injected into the mid-to-deep dermis. For lip augmentation, *Restylane-L* should be injected into the submucosal layer, care should be taken to avoid intramuscular injection. If *Restylane-L* is injected too superficially this may result in visible lumps and/or bluish discoloration.
- 8. Inject *Restylane-L* applying even pressure on the plunger rod. It is important that the injection is stopped just before the needle is pulled out of the skin to prevent material from leaking out or ending up too superficially in the skin.
- 9. Only correct to 100% of the desired volume effect. Do not overcorrect. With cutaneous deformities the best results are obtained if the defect can be manually stretched to the point where it is eliminated. The degree and duration of the correction depend on the character of the defect treated, the tissue stress at the implant site, the depth of the implant in the tissue and the injection technique.
- 10. Typical usage for each treatment session is specific to the site as well as wrinkle severity. In a prospective study of midface wrinkle correction, the median total dose was 3.0 mL. Based on U.S. clinical studies, the maximum recommended dose per treatment is 6.0 mL for the nasolabial folds and 1.5 mL per lip per treatment.

# **INJECTION TECHNIQUES**

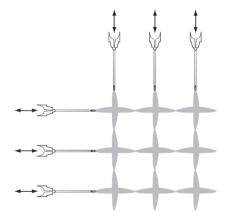
- 1. *Restylane-L* can be injected by a number of different techniques that depend on the treating physician's experience and preference, and patient characteristics.
- 2. **Serial puncture** (A) involves multiple, closely spaced injections along wrinkles or folds. Although serial puncture allows precise placement of the filler, it produces multiple puncture wounds that may be undesirable to some patients.
- 3. Linear threading (includes retrograde and antegrade) (B) is accomplished by fully inserting the needle into the middle of the wrinkle or fold and injecting the filler along the track as a "thread." Although threading is most commonly practiced after the needle has been fully inserted and is being withdrawn, it can also be performed while advancing the needle ("push-ahead" technique). To enhance the vermillion of the lip, the retrograde linear threading technique is the most advisable
- 4. Serial threading is a technique that utilizes elements of both approaches.
- 5. **Cross-hatching** (C) consists of a series of parallel linear threads injected at intervals of five to ten mm followed by a new series of threads injected at right angles to the first set to form a grid. This technique is particularly useful in facial contouring when coverage of the treatment region needs to be maximized.

Note! The correct injection technique is crucial for the final result of the treatment.

**A. Serial Puncture** 

**B.** Linear Threading (includes retrograde and antegrade)

#### C. Cross-hatching



- Dissection of the sub-epidermal plane with lateral movement of the needle, rapid flows (> 0.3 mL/min), rapid injection or high volumes may result in an increase in short-term episodes of bruising, swelling, redness, pain, or tenderness at the injection site.
- 7. When the injection is completed, the treated site should be gently massaged so that it conforms to the contour of the surrounding tissues. If an overcorrection has occurred, massage the area firmly between your fingers or against an underlying area to obtain optimal results.

- 8. If so called "blanching" is observed, i.e., the overlying skin turns a whitish color, the injection should be stopped immediately and the area massaged until it returns to a normal color. Blanching may represent a vessel occlusion. If normal skin coloring does not return, do not continue with the injection. Treat in accordance with the American Society for Dermatologic Surgery guidelines, which include hyaluronidase injection<sup>1</sup>.
- 9. If the wrinkles or lips need further treatment, the same procedure should be repeated until a satisfactory result is obtained. Additional treatment with *Restylane-L* may be necessary to achieve the desired correction.
- 10. If the treated area is swollen directly after the injection, an ice pack can be applied on the site for a short period. Ice should be used with caution if the area is still numb from anesthetic to avoid thermal injury.
- 11. Patients may have mild to moderate injection site reactions, which typically resolve in less than 7 days in the nasolabial folds and less than 14 days in the lip.

# **STERILE NEEDLE(S)**

- Follow national, local or institutional guidelines for use and disposal of medical sharp devices. Obtain prompt medical attention if injury occurs.
- To help avoid needle breakage, do not attempt to straighten a bent needle. Discard it and complete the procedure with a replacement needle.
- Do not reshield used needles. Recapping by hand is a hazardous practice and should be avoided.
- Discard unshielded needles in approved sharps collectors.
- *Restylane-L* is provided with a needle that does not contain engineered injury protection. Administration of *Restylane-L* requires direct visualization and complete and gradual insertion of the needle making engineered protections infeasible. Care should be taken to avoid sharps exposure by proper environmental controls.

# HOW SUPPLIED

*Restylane-L* is supplied in a disposable glass syringe with a luer-lock fitting. *Restylane-L* is copacked with sterilized needle(s) as indicated on the carton (29 G x  $\frac{1}{2}$ ").

A patient record label is a part of the syringe label. Remove it by pulling the flap marked with three small arrows. This label is to be attached to patient records to ensure traceability of the product.

The contents of the syringe are sterile.

The volume in each syringe and needle gauge is as stated on the syringe label and on the carton.

# SHELF LIFE AND STORAGE

*Restylane-L* must be used prior to the expiration date printed on the package.

Store at a temperature of up to  $25^{\circ}$  C (77° F). Do not freeze. Protect from sunlight. Refrigeration is not required.

Do not resterilize *Restylane-L* as this may damage or alter the product.

Do not use if the package is damaged. Immediately return the damaged product to Galderma Laboratories, L.P.

### Rx only

#### U.S. PATENT 5,827,937; 8,455,459; 8,778,909; 8,357,795; 8,450,475; 8,822,676

#### Manufactured for

Galderma Laboratories, L.P. 14501 N. Freeway Fort Worth, TX 76177 USA Phone: 1-855-425-8722

#### Manufactured by

Q-Med AB Seminariegatan 21 SE-752 28 Uppsala Sweden

Made in Sweden

Restylane, Perlane and Galderma are trademarks of Nestlé Skin Health S.A.

All other trademarks are the property of their respective owners.

#### **Ordering Information**

Galderma Laboratories, L.P. and its distributor, McKesson Specialty, are your only sources for FDA-approved *Restylane-L*. Purchasing from any other agent is illegal.

To order call 1-855-425-8722

Revised: April 2016 Part Number: 90-98646-01

<sup>1</sup>Alam M, Gladstone H, Kramer EM, *et al.* ASDS guidelines of care: injectable fillers. Dermatol Surg. 2008;34(suppl 1):S115-S148.